Beijing Mechanical Engineering Design of Synchrotrom Radiation Equipment and Instrumentation

The 12th International Conference on Mechanical Engineering Design of Synchrotron Radiation Equipment and Instrumentation

November 06 - 10, 2023 · Beijing, China

HOST: So Part Barry Finds Change And

A Setup for the Evaluation of Thermal Contact Resistance at Cryogenic Temperatures under Controlled Pressure Rates

B. A. Francisco⁺, W. H. Wilendorf, V. B. Zilli, <u>G. S. de Albuquerque</u>, D. Y. Kakizaki, V. C. Kuriyama, A. R. Ribeiro¹, J. H. R dos Santos², M. Saveri Silva, Brazilian Synchrotron Light Laboratory, Campinas, Brazil. ¹Federal University of Uberlândia, Uberlândia, Brazil ²Federal University of Rio Grande do Sul, Porto Alegre, Brazil



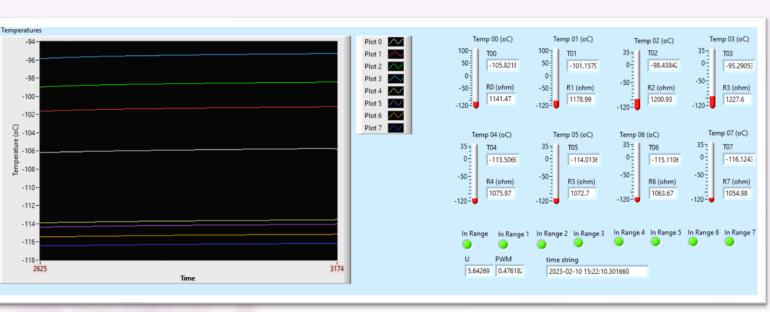
VACCUM

CHAMBER

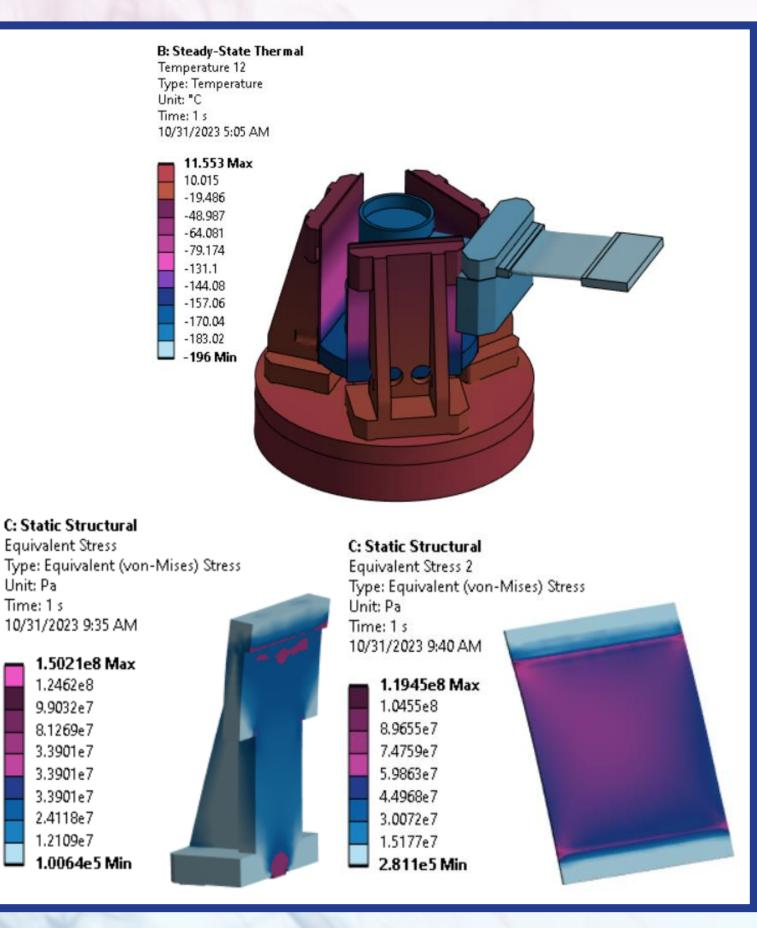
Abstract

Force application

- Project based in ASTM 5470;
- > Load applied by EMIC Universal Test Machine;
- Temperature gradient controlled through a heater at the top and a LN2 flow cryostat connected to the bottom of the samples via copper braids;
- Temperature acquisition and heater actuation done from cRIO modules using a LabVIEW interface;
- Design modelled by FEA and Lumped-mass;



LabView interface to temperature acquisition and heaters control.

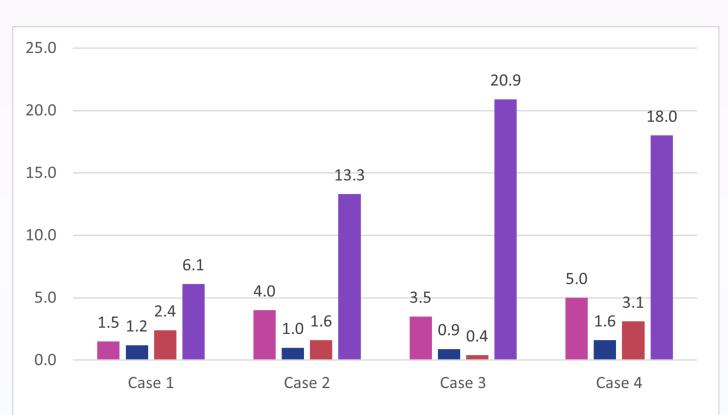


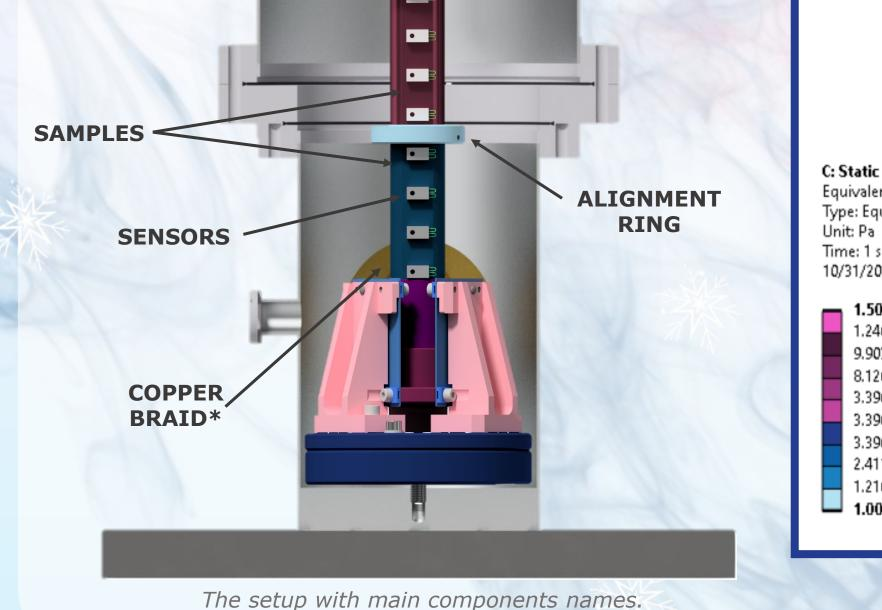
The design of optical elements compasses different development areas, such as optics, structures, dynamics, thermal, and control. Thermal designs of mirrors aim to minimize deformations, whose usual requirements are around 5 nm RMS and slope errors in the order of 150 nrad RMS.

One of the main sources of uncertainties in thermal designs is the inconsistency in values of thermal contact resistances (TCR) found in the literature. A device based on the ASTM D5470 standard was proposed and designed to measure the TCR among materials commonly used in mirror systems. Precision engineering design tools were used to deal with the challenges related to the operation at cryogenic temperatures (145 K) and under several pressures rates (1~13 MPa) whilst ensuring the alignment between the specimens. We observed using indium as Thermal Interface Material reduced the TCR in $10\sim42,2\%$ for SS316/Cu contacts, and $31\sim81\%$ for Al/Cu. Upon analyzing the measurements, we identified some areas for improvements in the equipment, such as mitigating radiation and improving the heat flow in the cold part of the system that were implemented for the upgraded version.

Motivation

Currently, our thermal designs are based on contact resistance values from a literature that does not represent exactly the operating scenarios, resulting on some discrepancies.





Top: Thermal simulation of setup support; Bottom: static structural simulations of individual parts

Experiments

EMIC Machine

Interface

Component

BELLOWS


HEATERS

PLACEMENT

PISTON _

Initial sets of samples: → Cu-In-Al → Cu-Al → Cu-SS → Cu-In-SS

Load range: 0-13 MPa

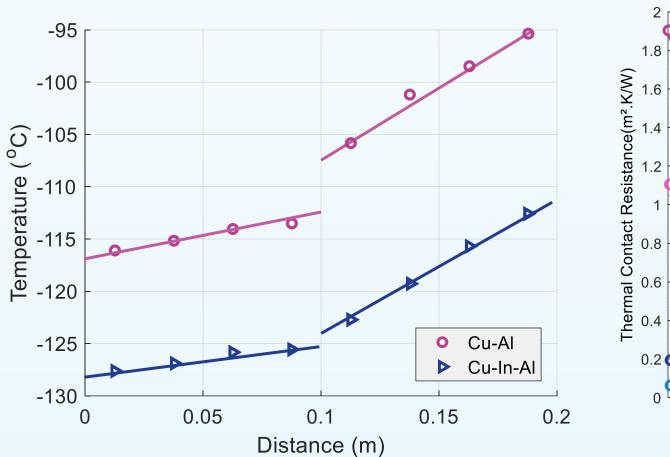


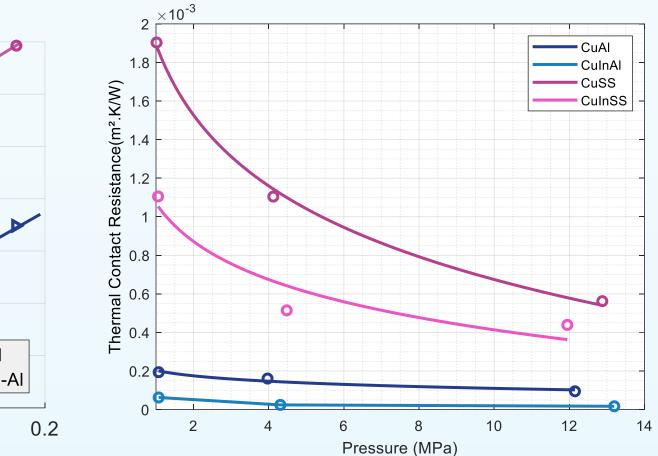


■ Diag. ■ Diag. Support ■ Mirror ■ Mirror Support

Temperature variations between real system and lumped-mass model for first mirror of CARNAUBA beamline in 4 different conditions.







- Sensor position vs temperature curves were generated for each set of samples.
- From these curves, the Thermal Conductance Resistance was calculated using the Fourier equation (thermal conduction).
- > The data points were calculated under steady-state conditions.
- Results were compared for different pressures and in the presence or absence of interface material (indium).

Environment: 1E-7 mbar

Cryogenic temperatures



Al6061 and Cu OF samples installed in the setup.

Setup placed inside of the EMIC to start the experiment. For these initial analyses, effects of radiation and heat leakage to the external environment neglected.

Conclusion

A setup for the evaluation of thermal contact resistance (TCR) at cryogenic temperatures was proposed. Preliminary studies led to the conclusion that using indium as Thermal Interface Material reduced the TCR in 10~42% for SS316/Cu contacts, and 31~81% for Al/Cu. We have ongoing plans for equipment enhancements, such as the introduction of a radiation shield, further investigations into contacts with varying surface roughness, and the application of mathematical analysis to refine result accuracy. Our work expects to advance the understanding of TCR and contribute to more effective thermal designs for optical instruments.







BRAZILIAN GOVERNMENT

UNITING AND REBUILDING