A. M. Semenov<sup>†1</sup>, A. V. Burdakov<sup>1, 2</sup>, A. A. Krasnov<sup>2</sup>, A. A. Shoshin<sup>2</sup>, B. P. Tolochko, A. V. Varand Budker Institute of Nuclear Physic SB RAS, Novosibirsk, 630090 Russia

M. A. Mikhailenko

Institute of Solid State Chemistry and Mechanochemistry, Novosibirsk, 630090, Russia S. R. Ivanova

Prokhorov General Physics Institute of the Russian Academy of Sciences, 11991, Moscow, Russia <sup>1</sup>also at Novosibirsk State Technical University, Novosibirsk, 630073, Russia <sup>2</sup>also at Novosibirsk State University, Novosibirsk, 630090, Russia

Abstract

There are many rarely used materials in vacuum systems that are poorly investigated in terms of vacuum properties. For example, phosphors, scintillating materials, ferrites, various adhesives, etc. In addition, new organic materials are being developed with mechanical properties similar to those of conventional steel. The use of such materials is very promising in vacuum technology. This article presents the thermal degassing performance of several rarely used materials and promising materials for vacuum applications.

## INTRODUCTION

At the moment, the outgassing properties of standard materials applying in high vacuum, such as stainless steel, copper and its alloys, aluminum and its alloys are studied well [1]. Nevertheless, it is often necessary to apply new substances, which are not widely spreaded in the vacuum technologies. For example, boron carbide is used for safety personnel and equipment from radiation induced fast neutrons; phosphors or scintillating materislas are used for beam diagnostics. Popularity of organic glasses, which mechanical properties are comparable with a steel is growing up. All these new materials are required the detailed investigations of their vacuum properties, such as outgassing rate, penetration for different gases, etc. before application in high-vacuum system.

Boron carbide is solved to be used in ITER (France) for a safety radiation of the personnel and equipment. Probably, the phosphor P43 will be applied in scintillating screens in Collector Ring (FAIR, Germany). Ultrahigh molecular weight polymethylmethacrylate can be employed in accelerating tubes in the industrial accelerators, although in this case the ultrahigh vacuum is not required.

## SETUP AND EXPERIMENTAL METHOD

An experimental setup for measurement of outgassing rates shows on Fig. 1. Preliminary pumping of the system was carried out by a turbomolecular station, which included a turbomolecular pump TMP1 and oil-free membrane pump MP.

† a.m.semenov@inp.nsk.su

The pressure in the system was measured by the PA hot-cathode pressure gauge. Partial gas pressures were measured with the RGA quadrupole mass spectrometer from SRS (Stanford, United States).

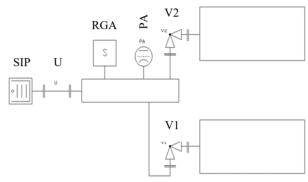


Figure 1: Experimental setup for outgassing rate measurements.

where SIP – sputter ion pump + TS (1000 l/s for  $H_2$ ), RGA – mass-analyzer (up to 200 a.e.m.), PA – gauge with hot cathode (up to  $10^{-12}$  Torr), U – pipe with known molecular conductivity, V1 and V2 – all metal gate valve.

The measurement method is based on the measurement of pressure drop on a vacuum element with known molecular conductivity (Dynamic Flow Method), as well as comparing the gas release of the empty test volume and the volume filled with samples. Measured background outgassing (stainless steel) was  $3.3*10^{-11}$  Torr·l/s/cm<sup>2</sup> at 100 °C.

$$q = \frac{(Po - Pc)U - Qss}{Asample} \tag{1}$$

where q – outgassing rate,  $Torr \cdot l/s/cm^2$ ;  $A_{sample}$  – total surface of samples,  $cm^2$ ;  $P_o$  – pressure when valve V1(V2) is opened on the tested volume with samples, Torr;  $P_c$  – pressure when valve V1(V2) is closed on the tested volume with samples, Torr;  $Q_{ss}$  – gas flow of empty volume,  $Torr \cdot l/s$ ; U – molecular conductivity, l/s.

## **BORON CARBIDE**

The outgassing test was conducted to confirm that the ceramic meets the requirements of the ITER Vacuum Handbook [2], i.e. outgassing rate is not more than  $10^{-10} \, \text{Torr} \cdot l/\text{s/cm}^2$  for hydrogen and not more than

the terms of

author(s), title of the work, used under the terms of the CC BY 3.0 licence (© 2021). Any distribution of this work must maintain attribution to the

10<sup>-12</sup> Torr·l/s/cm<sup>2</sup> for all other impurities. Prior tests, samples were cleaned with isopropyl alcohol first of all, then ultrasonically treated into distilled water, and finally baked at 1000 °C in vacuum. Baking cycle prior outgassing test was the following:

- Ramp up from room temperature to 320 °C: 10 h,
- Steady temperature at 320 °C for 24 h,
- Ramp back to room T: 10 h,
- Steady temperature at RT for 36 h,
- Ramp up to 100 °C: 3 h,
- Steady Temperature at 100 °Celsius for testing.

The area of ceramics was more than ten times bigger than the area of empty volume. After a year in a vacuum, the outgassing rate is strongly reduced: outgassing rate was reduced by three and half times, to  $1.9 \cdot 10^{-12}$  Torr·l/s/cm<sup>-2</sup> (Table 1) [3-5]. Ceramic outgassing rate meets ITER Vacuum Handbook requirements with a large reserve.

Table 1: Measurement Results of Outgassing Rate from Boron Carbide

Time in vacuum	Outgassing rate [Torr·l/s/cm²] at 100 °C	Outgassing rate [Torr·l/s/cm²] at RT
5 hours	$7.52 \cdot 10^{-12}$	-
24 hours	$7.26 \cdot 10^{-12}$	-
29 hours	7.5·10 <sup>-12</sup>	2,3·10 <sup>-12</sup>
8 months	$3.0 \cdot 10^{-12}$	1.1·10- <sup>13</sup>
12 months	$2.22 \cdot 10^{-12}$	5.56·10 <sup>-14</sup>
20 months	2.09·10-12	-
22 months	1.89·10 <sup>-12</sup>	-
23 months	1,87·10 <sup>-12</sup>	-

# **PHOSPHOR P43**

Scintillating screens [6] for accurate bunch profile measurement will be used in Collector Ring. In according to Fig. 2 phosphor P43 is a one of material for scintillator uses with high light yield [7].

A chemical formula of P43 is  $Gd_2O_2S$ :Tb. The material deposition method is a sedimentation with extra adhesive material. The obtaining results were carried out within experiments without special cleaning, but before and after «in-situ» bakeout at 140 °C for 24 hours. The results shows on Table 2.

The experiments reveals the presence of high peak of 32 a.m.u. (see Fig. 3) in the vacuum spectra. This phenomena have not answered yet and the question is still

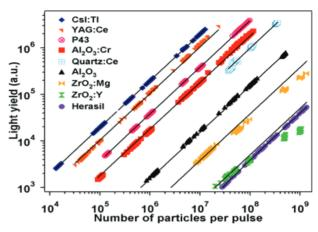


Figure 2: Light yield from various phosphors.

Table 2: Outgassing Rate from Phosphor P43 at Various Conditionings

Time in vacuum	Q, l*Torr/(s*cm²)		
Pumping down n° 1			
24 h	8,0 E-8		
14 days	1,3 E-8		
Pumping down n° 1. After bakeout n° 1 at 140 °C			
24 h	1,0 E-10		
Air vent. Pumping down n° 2			
24 h	9,4 E-9		
48 h	4,6 E-9		
Pumping down n° 2. After bakeout n° 2 at 140 °C			
3 days	4,0 E-11		
Air vent. Pumping down n° 3			
48 h	3,7 E-9		
Pumping down n° 3. After bakeout n° 3 at 140 °C			
24 h	3,7 E-11		
7 days	1,0 E-11		

open. Now the setup is improved and only the phosphor will be heated. The tested volume will be kept at room temperature prior to the next experiments.

# ULTRAHIGH MOLECULAR WEIGHT POLYMETHYLMETHACRYLATE (UMW-PMMA)

There were used PMMA in the experiments, which subjected a purification by film evaporation method under reduced pressure with rotary vaporizer use.

Process of polymerization was carried out by electron flux from impulse linear accelerator ILU-6 (BINP, Russia).

MC7: Accelerator Technology

þe

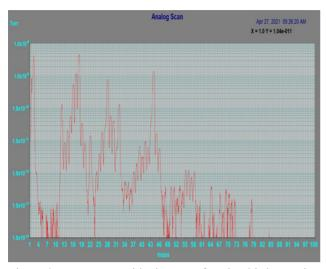


Figure 3: Spectrum residual gases after the third pumping down for 11 days and the third bakeout.

Samples n° 1 were obtained by bulk polymerization method at temperature of 60 °C for 5 days. A molecular weight  $M_{W^{\sim}} 8 \cdot 10^6$  g/mole. Samples n° 1 were baked out at 110 °C or not.

Sample n° 2 was obtained by frontal polymerization method at temperature of 60 °C for 5 days. A molecular weight  $M_{W^{\sim}}$  10<sup>7</sup> g/mole. Sample n° 2 was baked out at 110 °C.

Both samples were mechanically treated and polished. After this, they were annealed at 110 °C for 1 day. For comparison, «usual» PMMA has a molecular weight  $M_{W^{\sim}}$  10<sup>6</sup> g/mole.

Table 3 shows the outgassing rate measurements from UMW-PMMA (sample n° 2) after various conditionings are presented and for stainless steel. «Usual» PMMA and UWM-PMMA (sample n° 1) didn't have any difference for outgassing rate.

### CONCLUSIONS

- 1. The outgassing rate of boron carbide meets the requirements of the ITER Vacuum Handbook. This material is produced in large volumes that made it additionally attractive for use in the ITER. Nevertheless, extensive application of the boron carbide creates a significant gas load on the vacuum system that requires additional vacuum pumps.
- 2. The application of phosphor P43 is adequate choice. The vacuum level of 3·10<sup>-9</sup> Torr can be reached in Collector Ring, but presence of peak 32 a.m.u. requires additional discussions and investigations.
- 3. UMW-PMMA with frontal polymerization has the best outgassing rate versus «usual» PMMA, but it's necessary to investigate it on penetration for different gases.

## ACKNOWLEDGEMENTS

The authors is appreciated to Yu. A. Rogovsky and O. I. Meshkov for discussions and help to writing this paper.

Table 3: Outgassing Rate from UMW-PMMA

	Q, l*Torr/(s*cm²)	
Time in vacuum	Stainless steel	UMW-PMMA Sample nº 2 (annealed)
1 day	2,3 E-10	7,8 E-7
2 days		4,4 E-7
3 days		3,3 E-7
4 days		2,7 E-7
7 days		2,0 E-7
8 days		1,6 E-7
11 days		1,2 E-7
	Bakeout	at 120 °C for 24 h
1 day		1,6 E-8
2 days	1,46 E-8	
3 days		1,34 E-8
		Air vent
1 day	1,17 E-7	
4 days		2,75 E-8

### REFERENCES

- [1] S. Scobba, "Materials for high vacuum technology: an overview", in *Proc of CERN Accelerator School: Vacuum in accelerators (CAS)*, Platja d'Aro, Spain, May 2006, pp. 117-143. doi:10.5170/CERN-2007-003.117
- [2] R. Parce, "ITER Vacuum Handbook", ITER Document no. ITER D 2EZ9UM, 2009.
- [3] A. Shoshin, A. Burdakov, M. Ivantsivskiy, M. Klimenko, S. Polosatkin, and A. Semenov, "Properties of boron carbide ceramics made by various methods for use in ITER", Fusion Engineering and Design, vol. 146, pp. 2007-2010, 2019.
  - doi:10.1016/j.fusengdes.2019.03.088
- [4] A. Shoshin *et al.*, "Qualification of Boron Carbide Ceramics for Use in ITER Ports", *IEEE Transactions on Plasma Science*, vol. 48, pp. 1474–1478, 2020. doi:10.1109/tps.2019.2937605
- [5] A. Shoshin *et al.*, "Test results of boron carbide ceramics for ITER port protection", *Fusion Engineering and Design*, vol. 168, p. 112426, 2021.
  - doi:10.1016/j.fusengdes.2021.112426
- [6] Yu. A. Rogovsky et al., "Beam Diagnostics Overview for Collector Ring at FAIR", in Proc. 7th Int. Particle Accelerator Conf. (IPAC'16), Busan, Korea, May 2016, pp. 255-257. doi:10.18429/JACOW-IPAC2016-MOPMR014
- [7] P. Forck et al., "Beam-based Tests of Intercepting Transverse Profile Diagnostics for FAIR", in Proc. 5th Int. Particle Accelerator Conf. (IPAC'14), Dresden, Germany, Jun. 2014, pp. 3480-3482.

doi:10.18429/JACoW-IPAC2014-THPME102