MOPPC030

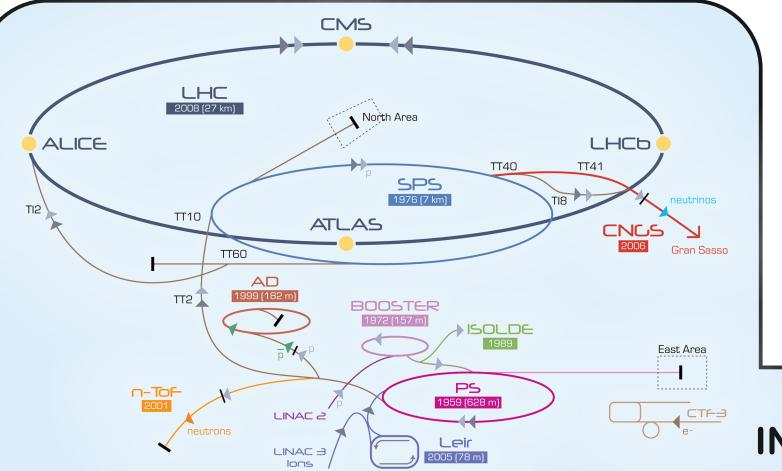
International Conference on Large Experimental Physics Control Systems **Oct 07-11 2013, S. Francisco, USA**



DEVELOPMENTS ON THE SCADA OF CERN ACCELERATORS VACUUM

F. Antoniotti, S. Blanchard, M. Boccioli, P. Gomes, H. Pereira; CERN, Geneva, Switzerland L. Kopylov, M. Mikheev, S. Merker; IHEP, Protvino, Russia





ABSTRACT

During the first 3 years of LHC operation, the priority for the SCADA (Supervisory Control And Data Acquisition) of vacuum controls was to attend to user requests, and to improve its ergonomics and efficiency: access & presentation of information simplified and normalized; coherent functionalities & menus across all accelerators; automatic scripts instead of fastidious manual actions; enhanced tools for data analysis and for maintenance interventions.

Several decades of cumulative developments, based on heterogeneous technologies and architectures, have been asking for a homogenization effort. The first LHC Long Shutdown (LS1) provides the opportunity to further standardize the vacuum controls systems, around Siemens-S7 PLCs (Programmable Logic Controllers) and PVSS SCADA. Meanwhile, exchanges with other Groups at CERN and outside Institutes have been promoted: to follow the global update policy for software libraries; to discuss philosophies and developmen

details; and to accomplish common products. Furthermore, while preserving the current functionalities, a convergence towards the CERN UNICOS framework is under preparation.

INTRODUCTION

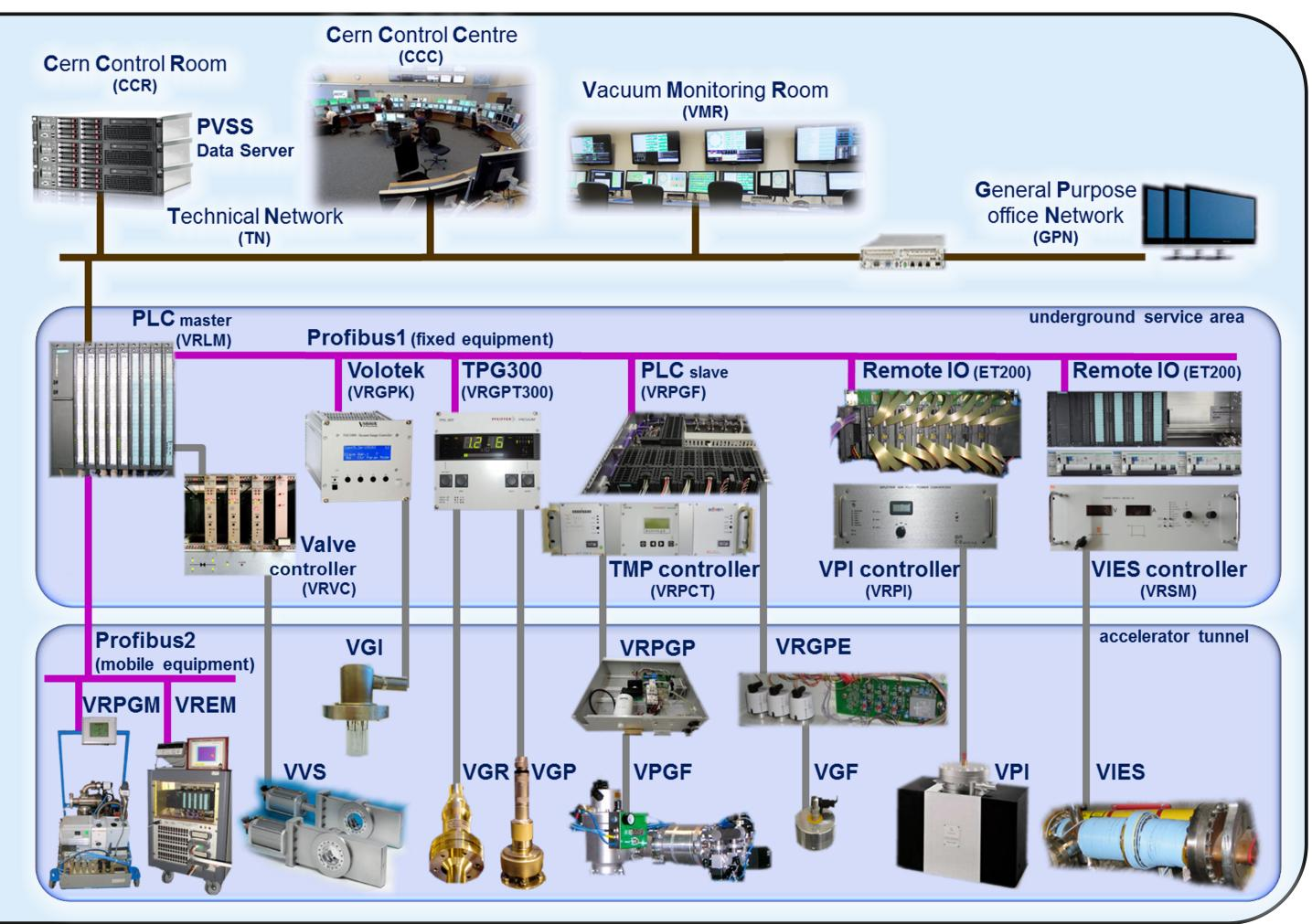
Vacuum Controls Architecture

For half a century, the architecture of vacuum controls in CERN accelerators has been following the availability of new technologies, at the time of construction or renovation; cumulative developments, from different generations, often coexist in the same machine.

In 2000: the SPS renovation, followed by the LHC construction and the partial renovation in the PS complex;

During the LS1^[1]: the homogenization of the vacuum control systems to be extended to the rest of the PS Complex (PS Ring, AD), and to some experimental areas (NA62, nTOF).

The new Linac4 is also being built in the same way; it will later evolve closer to UNICOS. The ISOLDE facility, already using UNICOS, will be extended into HIE-ISOLDE.



Hardware: upgraded to a PLC-based architecture with Siemens[™] S7 and PVSS[®] (now called WinCC[®]-OA).

Software: developed for both PLC and SCADA within the vacuum group, as a custom framework; it has integrated an increasing number of elements from the CERN-wide UNICOS framework.

Network communication: between the PLCs and the PVSS Data-Servers, through the Ethernet Technical Network (TN), which is restricted to the control & operation of accelerators and technical infrastructures.

Office computers, on the General Purpose Network (GPN), may have limited access to the TN, for monitoring.

Security Chain: Interlocks, Alarms & Warnings

Dist. to IP State

B6L1.B

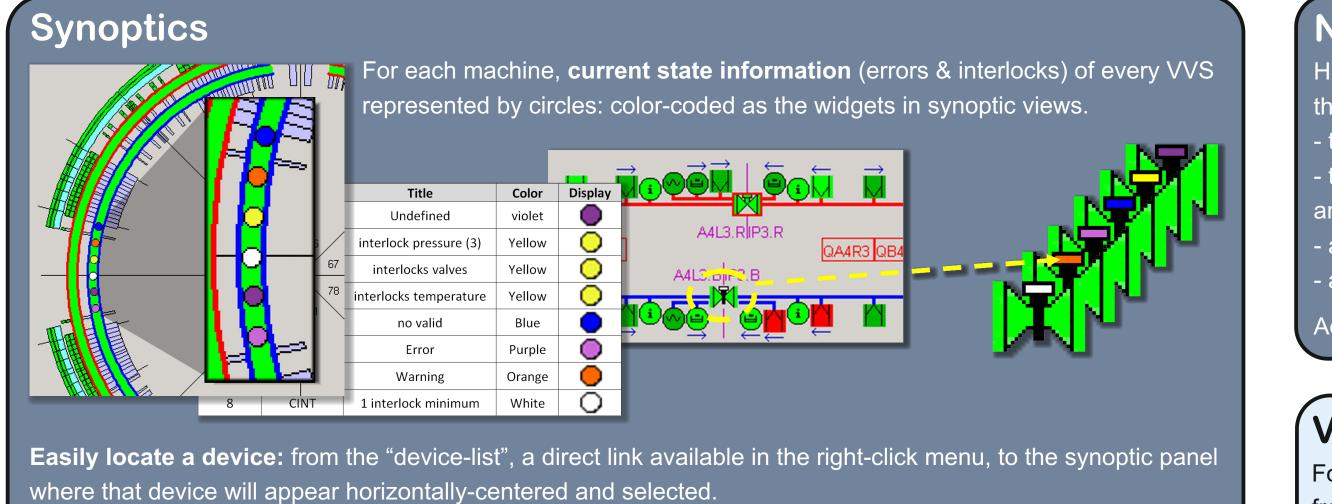
/GPB.235.6L1.B: 1.00E+00

In case of vacuum degradation: if the pressure readings (Penning Gauge-VGP and Ionic pump-VPI) rise above given thresholds, an Interlock is sent to the valve (VVS) controller. Depending on the logic combination, the neighboring valves will automatically close.

Data Sharing

Process values & status published through the middleware interfaces CMW and DIP:

can be used by any CERN control system to publish / subscribe data, synchronized with the global Accelerators Timing. The SCADA historical data is locally stored, and periodically sent to a central repository: the LOGGING-DB.



Noisy Devices

History depth limited by noise-polluted channels saturati the archive files; A PVSS script now makes:

- the archive parameters smoothed with adaptive parameter
- the archiving blocked if the algorithm cannot decrease the
- amount of meaningless values
- all blocked channels restarted every night
- any parameter evolution and archive blocking are traced

_ Mode		Ar	ea Selection : 1	1 sector selected —		Types		DPE			1		
Single Dpe modifications		Ma	in Part	▲ Sector ▲		VGI	COMMENT						
All modifications Direct modifications from PVSS Manual selected Dpe		LSSV1		B6R2.B A7R2.R A7R2.B		VGP_T VGR_T VPI		PR RR1		Search			
											original (DE	B) Restore	e
		LSS	3∨4	ARC2-3.R		WS LHC					recent	Details	s
		LSS	3∨5	ARC2-3.B	-						changed		-
3 7											1		
Device	DP name	Dpe	Archive	Date	A	uthor	Sourc	е	Act.	Smoothing		Tin ▽ De:	adbanc Smoothing
VGPB.4.7R2.R	VGPB_4_7R2_R	PR	AII_QRL_VGHB	2013.08.09 16:00:48.000	m	onitor	SCRIF	т		RELATIVE TIME	AND VALUE	60	20 RELATIVE TIME AND Y
VGPB.86.7R2.R	VGPB_86_7R2_R	PR	AII_QRL_VGHB	2013.07.30 08:20:13.000	m	onitor	IMPO	रा	~	RELATIVE TIME	AND VALUE	60	10 RELATIVE TIME AND
 													Þ
-Smoothing								_					

Additionally, the default parameters for archive smoothing (per device type or individually) can now be predefined in VAC-DB.

VAC-DB^[3]

For the LHC machine, the position of vacuum instruments can be automatically retrieved from Layout-DB by a synchronization script into VAC-DB; in 2012, a more robust version was put into place:

- launching a simulated synchronization with the production of a report

Bake-Out Controllers^[2]

The new version includes :

- more channels
- a safety general power cut

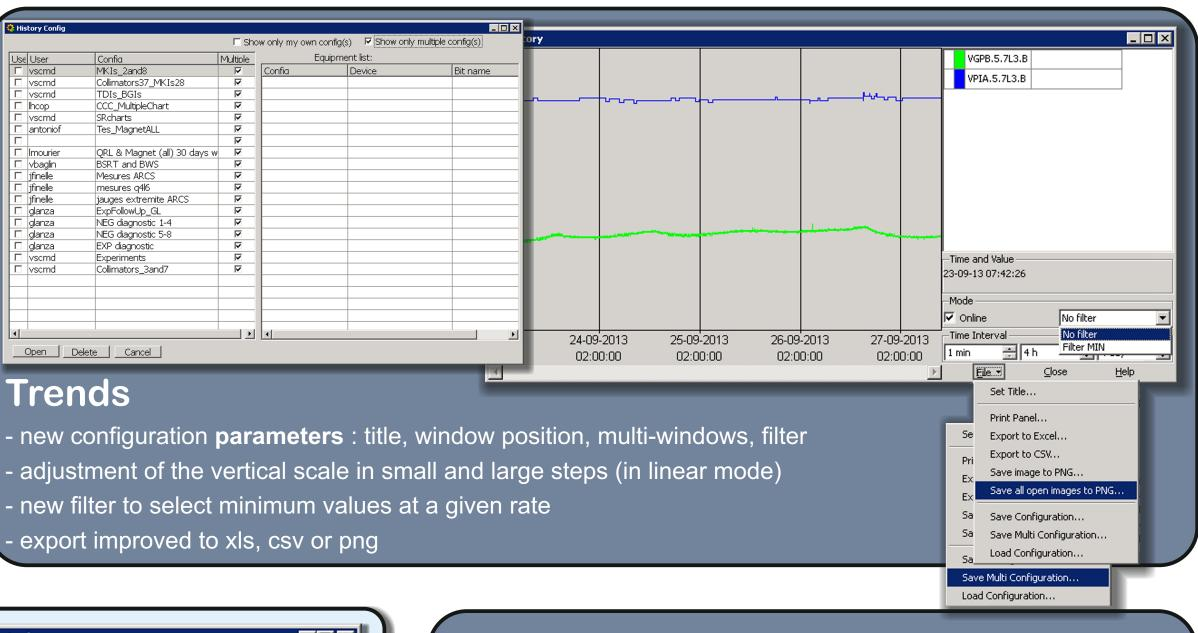
Comment	A7L1.B B6L1.B B6L1.B A6L1.B
Synoptic	
On	
Off	
Auto Forced ON	
Details	
TPG300	
History	
Bit History	

- launching a real synchronization:
 - several validation steps to be followed
 - synchronization can be partial
- templates created to easily import/export data into VAC-DB
- all actions are traced

- an Ethernet communication facility - a new PID regulation with auto-tuning

The SCADA has been updated accordingly, also including the specific mail/SMS Warnings.

ption ne Mode				Generic SMS Conl Current machin	e mode is StopWarm	
Machine mode		VAC Mode	Color Beam mode and Accelerator Mode combinaisons	My configuration	•	Filter Filter active
PROTON		ACCES	No BEAM and ACCES		•	
MD		SHUTDOWN	No BEAM and SHUTDOWN	ID \\⊂ Owner	Group Configuratio	on Error State Message
CRYO/ACCESS SHUTDOWN		MACHINE SETUP	No BEAM and (MACHINE CHECKOUT xor MACHINE TEST xor CALIBRATION)	07257 antoniof	test	Running 0
STEADY		CRYO	No BEAM and (COOLDOWN xor WARM UP xor RECOVRY)	orzor ancomor		Kaiming 0
		RUN PHYSICS	/No BEAM and (BEAM SETUP xor PROTON xor ION xor TOTEM PHYSICS)	09125 antoniof	Test 2 PLC	Inactive 0
ON		MACHINE DEVELOP.	/No BEAM and MACHINE DEVELOPMENT			
ering ering	Recipients No recipients		/SMS notifications:	Edit New.		
age						lowing a wall defined form
age		- the	configuration can now be imported from an	externally p	repared table, foll	lowing a weil-defined form
age Commands	Activate Deactivate		notification can now be imported from an notification consists of a clear and easily ide	• •	•	v
Commands	Activate Deactivate	- the		• •	•	v
	Activate Deactivate Reset msg. counter Close	- the	notification consists of a clear and easily ide	entifiable tex	•	v
Commands		- the	notification consists of a clear and easily ide y take into account	entifiable tex	•	U



Replay _ 🗆 🗡 🔅 ReplayModule: Replay Control **Standardizations** 25-07-2013 🗸 🗸 🗸 🗸 🗸 🗸 🗸 🗸 🗸 🗸 08-08-2013 🗸 The past animation of a synoptic or bar-graph easily displayed Start time 08-08-2013 13:43:58 🗧 132 Duration 0 🗧 days 1 🗧 hours - PVSS Data-Servers: useful to: Event Driven - Delay between events [msec] 50 migration from Windows to Linux performed in 2012 - illustrate the global evolution physically moved into the CCR building - help with post-event analysis Close Help 2013.08.08 13:43:58.000 - SCADA application: - train newcomers • updated from version 3.6 to 3.8 integrated and operational in the CCC (CERN Control Centre) ▶ new functionalities incorporated (e.g. MOON by EN-ICE)

H12.Q

State Attr

Close Help

- Gauge Controllers
- Interlock thresholds stored in the Pfeiffer-Balzers TPG300[®] controllers:
- PVSS communication script improved
- possibility to load & display at the same time the parameters of
- several TPGs (connected to a given PLC)

- daily traceability of user changes extended into the other machines (originally LHC)

Tracking:

► Software Versioning service (SVN) used since 2012, to follow software development



VPG Controllers

CONCLUSION

In all improvements & changes listed and sent to the users most important actions described in detail and recorded in EDMS

Collaborations & Exchanges with:

• other groups at CERN and outside Institutes - EN-ICE (SCADA support) - BE-CO (Data-Servers support) - CERN IT security team ("TN Disco test" held on March 2013)

Next Steps

- the SCADA will be upgraded to the WinCC[®]-OA 3.11 (better compatibility with the last versions of Windows)

- SCADA archiving will be moved to an external and independent Oracle server · preparation to a full convergence towards the CERN UNICOS framework, tailored for vacuum (partnership between VSC-ICM, GSI and Cosylab, launched by EN-ICE)

These collaborative and normalization efforts will ensure to be in conformity with CERN best practices, security rules, and recommendations, and will allow to benefit from reliable and first-rate centralized support.

cess ON New parameterized functionalities introduced in the control Manual Man Of software (VPG6A) for the turbo molecular pumping group: Mode Read Pump Step NOMINAL - auto-restart additional information and filters - safe auto-venting of the turbo pump after a power-cut - SCADA panel updated according to these new functionalities G12.Q Expert Action Start VPG Process maintenance Stop VPG Process

Other Functionalities developed - PLC Remote-Reset functionality integrated in the SCADA - map with the zones under access and Device-list improved with

- errors on server-client communication are now visible
- possibility to hide temporarily the vacuum lines/parts under

The SCADA applications for vacuum are under significant improvement, regarding their ergonomics, configurability and standardization.

- The major objective for the end of LS1 is to have all upgrades ready for the restart of the LHC & injectors, in the best conditions to ensure three years of seamless operation up to 14 TeV.
- The next step will be the preparation of the convergence with the UNICOS framework;
 - having it ready, for Linac4 in 2015, will be the first full-scale experience, before the deployment on the whole accelerator chain during LS2.
- In parallel, several new user requests, about automatic tools for data mining and data analysis, are currently being investigated, with the target of being operational during 2015.

[1] ICALEPCS13 Poster: MOPPC027, P. Gomes et al., "The Control system of CERN Accelerators vacuum [LS1 Activities And New Developments]" **REFERENCES:** [2] ICALEPCS13 Poster: MOPPC026, S. Blanchard et al., "Bake-out Mobile Controls for Large Vacuum Systems" [3] ICALEPCS13 Poster: TUPPC027, F. Antoniotti et al., "Quality Management of CERN Vacuum Controls"

