

### Liquid Lithium Charge Stripper Commissioning with Heavy Ion Beams and Early Operations of FRIB Strippers

<u>Takuji Kanemura</u>, N. Bultman, M. LaVere, R. Madendorp, F. Marti, T. Maruta, Y. Momozaki<sup>1</sup>, J.A. Nolen<sup>1</sup>, P. Ostroumov, A. Plastun, H. Ren, A. Taylor, J. Wei and Q. Zhao

Facility for Rare Isotope Beams, Michigan State University, East Lansing, MI, USA

<sup>1</sup>Also at Argonne National Laboratory, Lemont, IL, USA

MICHIGAN STATE

NIVERSITY



This material is based upon work supported by the U.S. Department of Energy Office of Science under Cooperative Agreement DE-SC0000661, the State of Michigan and Michigan State University. Michigan State University operates FRIB as a DOE Office of Science National User Facility in support of the mission of the Office of Nuclear Physics.

## Outline

- What is FRIB?
- Charge stripper options: why liquid lithium?
- FRIB liquid lithium charge stripper system
- Commissioning with heavy ion beams
- Early operation experiences
- Future perspective
- Summary



## What is FRIB?

 The Facility for Rare Isotope Beams (FRIB) is a U.S. Department of Energy Office of Science (DOE-SC) scientific user facility for rare isotope research supporting the mission of the Office of Nuclear Physics in DOE-SC

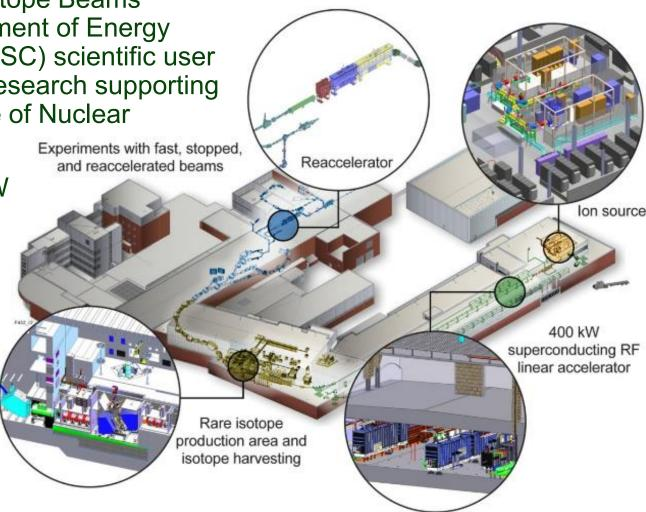
Facility for Rare Isotope Beams

U.S. Department of Energy Office of Science

Michigan State University

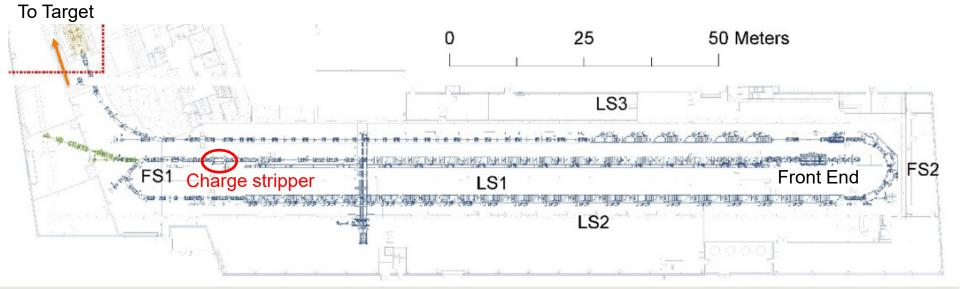
- Key features are 400 kW beam power for all ions (8pµA or 5x10<sup>13 238</sup>U/s) and E/A>200 MeV/u
- Separation of isotopes in-flight provides
  - Fast development time for any isotope
  - Beams of all elements and short half-lives
  - Fast, stopped, and reaccelerated beams





## **FRIB Driver Linac**

- Three linac segments with two folding segments for a compact design (ion sources located above the linac tunnel)
- The charge stripper is located at the end of Linac Segment 1 (LS1), where ions have energies between 16 and 20 MeV/u. The bend (FS1) will select multiple charge states of the stripped beam (up to five charge states for uranium ions) for simultaneous acceleration in the rest of the linac
   P. N. Ostroumov, *et al.*, *Phys. Rev. Lett.* **126**, 114801 (2021)





Facility for Rare Isotope Beams U.S. Department of Energy Office of Science Michigan State University

T. Kanemura et al., MO4I2, HIAT2022 in Darmstadt, Germany, Slide 4

# Why Liquid Lithium?

- Unprecedentedly high intensity (8 p $\mu$ A or 5x10<sup>13 238</sup>U/s)
  - Requires a self-replenishing stripping medium, instead of the traditional carbon foil, to avoid radiation and thermal damages
- Two options are available: liquids and gases.
  - Solid carbon foils can be still used with lower intensity beams
- Liquids are preferred because they can give higher charge states than gases
- For liquids, liquid lithium is the best option
  - It has a relatively low melting point (181 C), low vapor pressure at that temperature (10<sup>-7</sup> Pa), high heat capacity as well as high latent heat
  - There had been already significant R&D efforts done by Dr. Nolen and colleagues of ANL under the RIA project
  - The negative aspect is its reactivity with air, water and many other materials



### Liquid Lithium Becoming Popular in Accelerator Community

I. Silverman et al., AIP Conference Proceedings

1962, 020002 (2018)

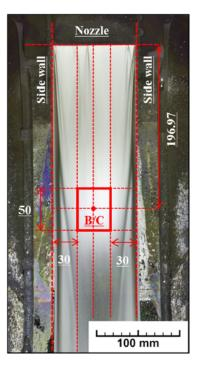
### SARAF

- Neutron production target
- Demonstrated with proton beam
- IFMIF (or the most recent IFMIF-DONES, ANS)
  - Neutron production target
  - Standalone validation completed

### FRIB

- Charge stripper
- Demonstrated with heavy ion beams

H. Kondo et al., Nucl. Fusion **57** (2017) 066008 (10pp)



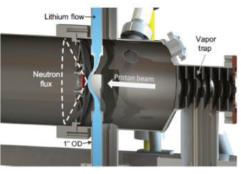



FIGURE 3. LiLiT target, for details see [5]. The sample to be irradiated by the neutrons can be placed at about 1 cm from the target (the red line) and is exposed there to neutron flux of about  $2 \times 10^{10} \text{ n/s/cm}^2\text{mA}$ 



T. Kanemura et al., Phys. Rev. Lett. 128, 212301 (2022)



### Facility for Rare

U.S. Department of Energ Michigan State University  $(250 \text{ }^\circ\text{C}, 15 \text{ m s}^{-1}, 10^{-3} \text{ Pa}).$  O412, HIAT2022 in Darmstadt, Germany, Slide 6


### **R&Ds to Test the Lithium Stripper Concept:** Originated by ANL. Later under collaboration between ANL and FRIB

Alamos

Original proposal by Nolen



- Proof-of-principle test using water, and then film making test using liquid lithium
  C.B. Reed et al., ANL/NE-11/01
- Ultra-high power deposition test using the LEDA proton source (LANL)
  - Y. Momozaki et al., J. Radioanal. Nucl. Chem. DOI 10.1007/s10967-015-4074-9
  - Achieved 200% of volumetric power deposition expected at FRIB
  - Lithium film survived
- Remaining question to answer: Can liquid lithium film really strip beams? Stripping performance?



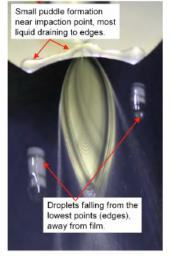



Figure 43 - Pictures of old and new deflectors in operation.

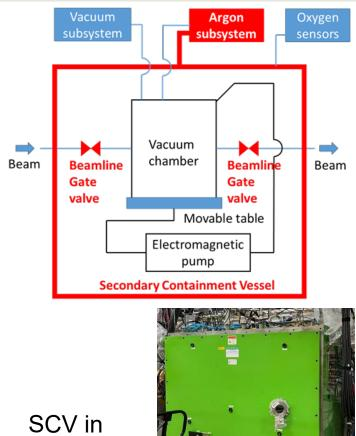


Film being irradiated by proton beam



### FRIB Liquid Lithium Charge Stripper (LLCS) System Constructed

- Safety subsystem to prevent / mitigate lithium fire hazards
  - Secondary containment vessel (SCV) that completely encloses the lithium loop, and is always filled with argon during operations
  - Thus, even if a liquid lithium leak develops, it will not lead to fire and the system will be kept safe
- Argon subsystem
- Vacuum subsystem
- Lithium subsystem (lithium loop)
  - Operation at 220 degree C (the melting point of lithium is 181 degree C)



SCV in FRIB linac beamline



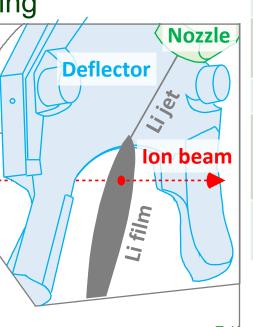


### Facility for Rare Isotope Beams U.S. Department of Energy Office of Science Michigan State University

### Liquid Lithium Film Formed at FRIB and Ready for Commissioning with Beams

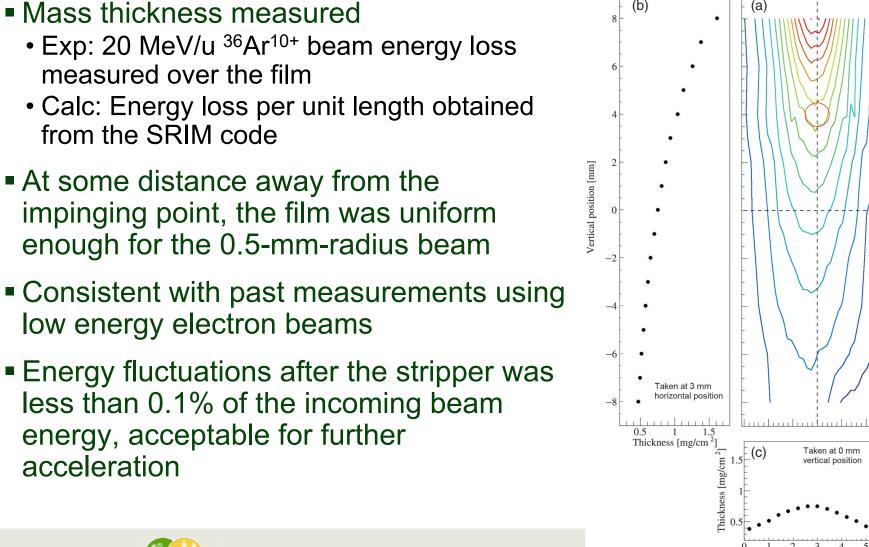
- Confirmed a lithium film that has equivalent quality of the ANL film can be formed
  - Lithium speed: > 50 m/s
  - Vacuum pressure: ~ 1e-6 Pa
- Confirmed LLCS system was ready to be transported and mated to the linac for beam commissioning





Milestones	Year
Establishment of lithium film and thickness measurement at ANL	2010
Full (2X) power density test of lithium with Low Energy Demonstration Accelerator (LEDA) proton source at ANL	04/2013 Argone NATIONAL LABORATORY
Liquid lithium electromagnetic pump test	04/2017
First liquid lithium circulation	08/2018
Measurement of lithium film thickness with electron gun system	09/2019
Commissioning with heavy ion beams	04/2021

# Lithium Thickness Measured by Beam





Horizontal position [mm]

1.6

.2

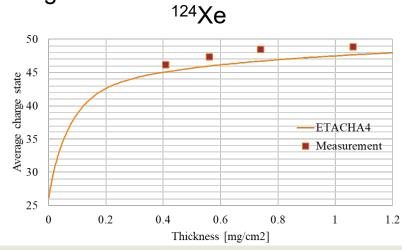
0.6

0.4

.d. Li thickness [mg/cm<sup>2</sup>]

# Charge States of Heavy Ion Beams after the LLCS Measured [1/3]

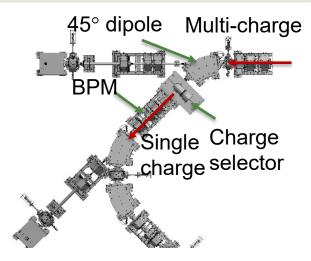
- Charge states measured by scanning the 1<sup>st</sup> dipole magnet in FS1
  - 17 and 20 MeV/u Ar, Xe and U beams
- For Xe, Ar, the average charge states are slightly higher than ETACHA4 prediction
  - 1 mg/cm<sup>2</sup> for Xe and Ar beams
- Uranium beam charge states are slightly lower than ETACHA4 prediction
  - 1.5 mg/cm<sup>2</sup> for U

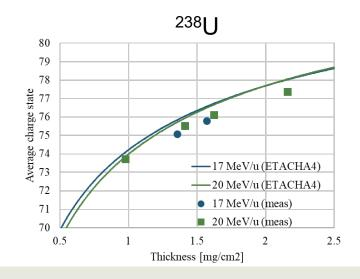




**Facility for Rare Isotope Beams** U.S. Department of Energy Office of Science

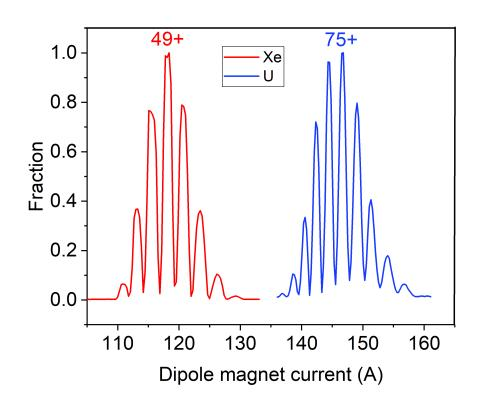
U.S. Department of Energy Office of Scien Michigan State University





# Charge States of Heavy Ion Beams after the LLCS Measured [2/3]

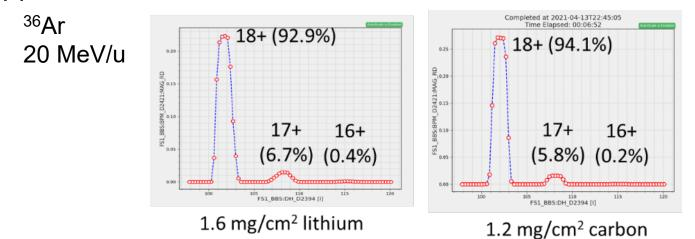
- Charge state distributions of the xenon (red) and uranium (blue) beams after the LLCS.
- Beam energy was 17 MeV/u for both beams.
- The film thickness was 1.05 and 1.40 mg/cm<sup>2</sup> for the xenon and uranium beams, respectively.





### Charge States of Heavy Ion Beams after the LLCS Measured [3/3]

- Charge state distribution comparison between lithium and carbon.
- 20 MeV/u argon beam: Even though the lithium film was thicker than the carbon foil, the lithium film produced a lower fraction of the fully stripped <sup>36</sup>Ar<sup>18+</sup>.

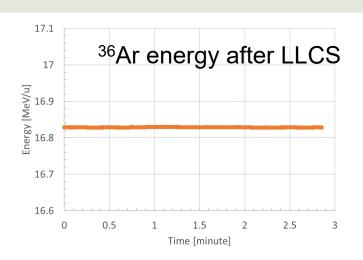



 Charge state distributions of the 20 MeV/u uranium beam were also measured in the liquid lithium and a carbon foil at 1 mg/cm<sup>2</sup> thickness. It was found that the average charge states are 73.7 and 76.9 for the liquid lithium and carbon, respectively



# **High-Intensity Beam Test**

- High-intensity pulsed <sup>36</sup>Ar beam, 17 MeV/u
  - 12 particle µA
  - 5.4% duty cycle (10 Hz, 5.4 ms pulse width)
  - Peak power 7400 W
    - » Average 400 W (limitation of average beam power into beam dump in FS1 < 500 W)</p>
    - » Equivalent power at the production target in CW mode: ><u>74 kW</u>.
  - Peak volumetric power deposition: 6 MW/cm<sup>3</sup> (peak power loss 50 W), 10% of the FRIB full power uranium beam operation value.
- Beam parameters and LLCS system operating parameters were stable



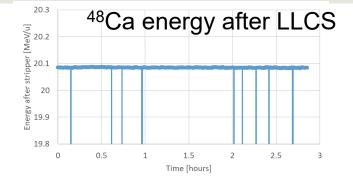


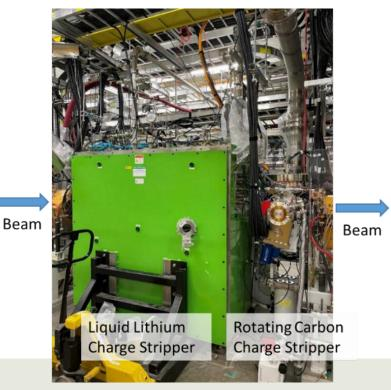


**Facility for Rare Isotope Beams** U.S. Department of Energy Office of Science Michigan State University

# **Early Operation Experiences**

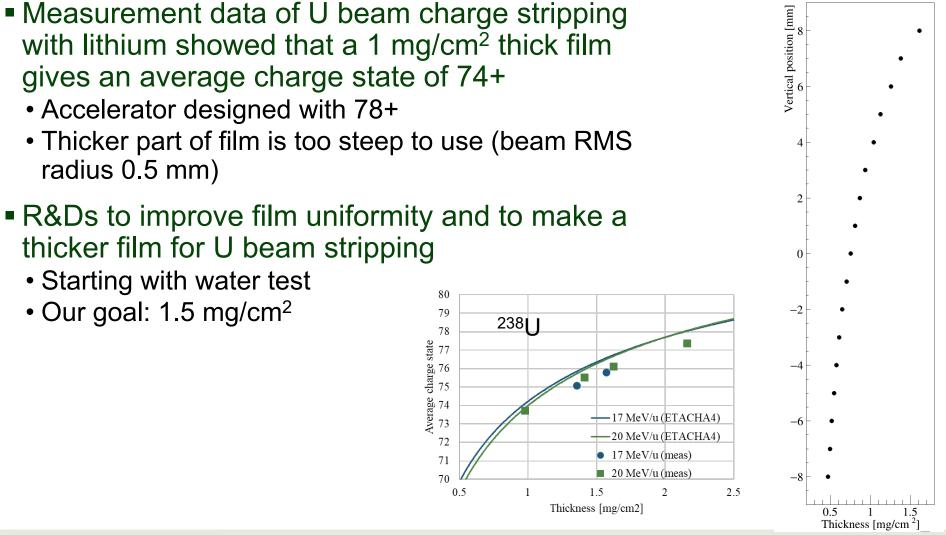
- FRIB officially started the user program in May 2022
- The LLCS was used during the first user operation, primary <sup>48</sup>Ca beam up to 1 kW at the production target (about 100 W at the stripper)
- The long-term operation with the primary <sup>48</sup>Ca beam was validated
- A carbon foil stripper as a backup stripper exists adjacent to the LLCS
- A carbon foil (purchased from Applied Nanotech, Inc) was also used with 1 kW <sup>82</sup>Se beam in a user operation, and worked well







### **Future Perspective**





# Summary

- FRIB at Michigan State University has become the world's first accelerator which utilizes a liquid lithium charge stripper (LLCS)
- The LLCS was successfully commissioned with heavy ion beams: <sup>36</sup>Ar, <sup>48</sup>Ca, <sup>124</sup>Xe, and <sup>238</sup>U.
   T. Kanemura, et al., Phys. Rev. Lett. **128**, 212301 (2022)
  - For the first time, the charge stripping performance of liquid lithium was measured.
  - Average charge states were lower for U but higher for Ar, Xe than ETACHA prediction.
  - The beam energy loss measurement showed that the lithium film was stable enough for the beam to be accelerated in the subsequent stages of the linac.
  - Measured charge states after the lithium stripper were lower than those after the carbon stripper of the same thickness.
  - The peak heat deposition of 6 MW/cm<sup>3</sup> from <sup>36</sup>Ar beam, which is equivalent to a condition of >74 kW beam at the target, didn't cause any issue in the lithium stripper.
- After the successful commissioning, the LLCS started serving as a charge stripper for FRIB user operation. And a rotating carbon stripper is also available as a backup



### Acknowledgements

- The authors would like to thank all the FRIB staff members for their contributions to the successful commissioning of the liquid lithium charge stripper with heavy ion beams
- This work is supported by the U.S. Department of Energy Office of Science under Cooperative Agreement DE-SC0000661, the State of Michigan, and Michigan State University.



### References

[1] J. Wei et al., "Accelerator commissioning and rare isotope identification at the Facility for Rare Isotope Beams," Mod. Phys. Lett. A, vol. 37, no. 9, p. 2230006, 2022. doi:10.1142/S0217732322300063

[2] J. A. Nolen and F. Marti, "Charge Strippers of Heavy lons for High Intensity Accelerators," Rev. Accel. Sci. Techol., vol. 06, pp. 221-236, 2013. doi:10.1142/S1793626813300107

[3] H. Hasebe et al., "Development of a rotating graphite carbon disk stripper," Proc. AIP Conf., vol. 1962, no. 1, p. 030004, 2018. doi:10.1063/1.5035521

[4] H. Imao et al., "Charge stripping of <sup>238</sup>U ion beam by helium gas stripper," Phys. Rev. ST Accel. Beams vol. 15, no. 12, p. 123501, 2012, doi: 10.1103/PhysRevSTAB.15.123501

[5] H. Imao, "Charge Stripper Ring for RIKEN RI Beam Factory," J. Inst., vol. 15, p. P12036, doi:10.1088/1748-0221/15/12/P12036

[6] J. A. Nolen et al., "Argonne Physics Division 2000 Annual Report," Argonne National Laboratory, Lemont, USA, Rep. ANL-01/19, 2001

[7] W. Gerber et al., "The Plasma Porthole: a Windowless Vacuum-Pressure Interface With Various Accelerator Applications," Proc. AIP Conf., vol. 475, pp. 932-935, 199. doi:10.1063/1.59299

[8] A. LaJoie , J. Gao, and F. Marti, "Study of High-Flow Argon Through Cascaded Arc for Use as a Gas Target Isolator," IEEE Trans. Plasma Sci., vol. 47, no. 5, pp. 2752-2758, May 2019, doi: 10.1109/TPS.2019.2907767

[9] T. Kanemura *et al.*, "Experimental Demonstration of the Thin-Film Liquid-Metal Jet as a Charge Stripper," *Phy. Rev. Lett.*, vol. 128, no. 21, p. 212301, May. 2022. doi: 10.1103/PhysRevLett.128.212301

[10] Y. Momozaki et al., "Proton beam-on-liquid lithium stripper film experiment," J. Radioanal. Nucl. Chem., vol. 305, pp. 843-849, 2015. doi:10.1007/s10967-015-4074-9

[11] F. Marti, P. Guetschow, Y. Momozaki, J.A. Nolen, and C.B. Reed, "Development of a Liquid Lithium Charge Stripper for FRIB," in *Proc. 13th International Conference on Heavy Ion Accelerator Technology (HIAT'15)*, Yokohama, Japan, Sep. 2015, pp. 134-138. doi:10.18429/JACoW-HIAT2015-PAPERID

[12] J. F. Ziegler, M. D. Ziegler, and J. P. Biersack, "SRIM – The stopping and range of ions in matter (2010)," Nucl. Instrum. Methods Phys. Res., Sect. B, vol. 268, no. 11-12, pp. 1818-1823, 2010. doi:10.1016/j.nimb.2010.02.091

[13] C. B. Reed, J. Nolen, Y. Momozaki, J. Specht, D. Chojnowski, and R. Lanham, "FRIB lithium stripper thickness and stability measurements," Argonne National Laboratory, Lemont, USA, Rep. ANL/NE-11/01, 2011.

[14] E. Lamour *et al.*, "Extension of charge-state-distribution calculations for ion-solid collisions towards low velocities and many-electron ions," *Phys. Rev. A*, vol. 92, p. 042703, 2015. doi:10.1103/PhysRevA.92.042703

[15] LISE++, http://lise.nscl.msu.edu/etacha.html

[16] J. Wei et al., "FRIB Commissioning and Early Operations," presented at the 13th Int. Particle Accelerator Conf. (IPAC'22), Bangkok, Thailand, June 2022, paper TUIYGD3, submitted for publication.

[17] P. N. Ostroumov *et al.*, "FRIB at MSU: Status and Opportunities/Commissioning Experience at FRIB," presented at the 15th Int. Conf. Heavy Ion Accelerator Technology (HIAT"22), Darmstadt, Germany, June 2022, paper WE113, this conference.

T. Kanemura et al., MO4I2, HIAT2022 in Darmstadt, Germany, Slide 19

### May 27, 2022: Phys. Rev. Lett. cover article "Experimental demonstration of the thin-film liquid-metal jet as a charge stripper", T. Kanemura et al.





VOLUME 128, NUMBER 21

### NEWSPAPER

Photograph of the liquid lithium film charge stripper in the Facility for Rare Isotope Beams. Selected for a Synopsis in *Physics* [Kanemura *et al.* Phys. Rev. Lett. **128**, 212:301 (2022)]

#### PHYSICAL REVIEW LETTERS

Contents

Articles published 21 May-27 May 2022

27 May 2022

	General Physics: Statistical and Quantum Mechanics, Quantum Information, etc. Observation of Massless and Massive Collective Excitations with Faraday Patterns in a Two-Component Superfluid	210401
	R. Cominotti, A. Berti, A. Farolfi, A. Zenesini, G. Lamporesi, I. Carusotto, A. Recati, and G. Ferrari First-Order Trotter Error from a Second-Order Perspective	210501
	David Layden Quantifying Qubit Magic Resource with Gottesman-Kitaev-Preskill Encoding	210502
	Oliver Hahn, Alessandro Ferraro, Lina Hultquist, Giulia Ferrini, and Laura García-Álvarez How Stickiness Can Speed Up Diffusion in Confined Systems	210601
	A. Alexandre, M. Mangeat, T. Guérin, and D. S. Dean	
	Gravitation and Astrophysics y-Ray Flashes from Dark Photons in Neutron Star Mergers	211101
	Gravitational Wave Signatures of Black Hole Quasinormal Mode Instability José Luis Jaramillo, Rodrigo Panosso Macedo, and Lamis Al Sheikh	211102
	Elementary Particles and Fields	
3	Three-Loop Gluon Scattering in QCD and the Gluon Regge Trajectory	212001
	Quark and Ghon Form Factors in Four-Loop QCD	212002
	Nuclear Physics	
r	Experimental Demonstration of the Thin-Film Liquid-Metal Jet as a Charge Stripper T. Kanemura, M. LaVere, R. Madendorp, F. Marti, T. Manuta, Y. Momozaki, P. N. Ostroumov,	212301
5	Experimental Demonstration of the Thin-Film Liquid-Metal Jet as a Charge Stripper T. Kanemura, M. LaVere, R. Madendorp, F. Marti, T. Maruta, Y. Momozaki, P. N. Ostroumov, A. S. Plastun, J. Wei, and Q. Zhao Universal Properties of Weakly Bound Two-Neutron Halo Nuclei	212301 212501
	Experimental Demonstration of the Thin-Film Liquid-Metal Jet as a Charge Stripper T. Kanemura, M. LaVere, R. Madendorp, F. Marti, T. Maruta, Y. Momozaki, P. N. Ostroumov, A. S. Plastun, J. Wei, and Q. Zhao	

#### (Continued Inside)

This paper was highlighted in the APS publication *Physics* (physics.aps.org). 9 By suggesting a few manuscripts each week, we hope to promote reading across fields. Please see our Announcement Phys. Rev. Lett. 98, 010001 (2007

Copyright 2022 American Physical Society






### Facility for Rare Isotope Beams

U.S. Department of Energy Office of Science Michigan State University

### Thank You! Any Questions?





**Facility for Rare Isotope Beams** U.S. Department of Energy Office of Science Michigan State University