### SLIM – AN EARLY WORK REVISITED\*

### Alex Chao Stanford Linear Accelerator Center, Stanford, CA 94309, USA

#### Abstract

An early, but at the time illuminating, piece of work on how to deal with a general, linearly coupled accelerator lattice is revisited. This work is based on the SLIM formalism developed in 1979-1981.

### INTRODUCTION

I would like to start with a paper we are all familiar with, the classic paper by Courant and Snyder in 1958:

### E.D. Courant and H.S. Snyder, Ann. Phys. 3, 1 (1958)

Like many others, this was where I first learned everything from. This year is its 50-year anniversary of this milestone of accelerator physics. Let me first give a brief review of this paper. I will consider a circular accelerator and limit myself to linear optics of the accelerator.

The basic idea begins with using *transport matrices* to describe particle motion. We first form a phase space state vector

$$Z = \begin{bmatrix} x \\ x' \end{bmatrix} \tag{1}$$

Particle motion from position 1 to position 2 in the beam line is described by a  $2 \times 2$  transport matrix  $M(1 \to 2)$ . To calculate  $M(1 \to 2)$ , one multiplies the transport matrices element by element from position 1 to position 2. All this is well-known.

In this formalism, it is important to recognize that *all* beam dynamics are now contained in these transport matrices. In other words, these matrices should give us everything we want to know, and all physical results must be derivable directly from them without having to resort to additional inputs. Our job is to analyze these transport matrices to extract all the physics information they contain to the fullest possible extent. Question is how to do that.

The way Courant-Snyder did it was to introduce the Courant-Snyder parameters  $\alpha(s), \beta(s), \gamma(s), \psi(s)$ , as well as the dispersion functions  $\eta(s), \eta'(s)$  to deal with the offmomentum particles. I shall refer to these functions generally as "auxiliary lattice functions" — the reason will become clear later,

### Auxiliary functions:

$$\alpha(s), \beta(s), \gamma(s), \psi(s), \eta(s), \eta'(s)$$
 (2)

The goal, of course, is to calculate all the physical quantities associated with the beam. By physical quantities, I

09 Opening, Closing and Special Presentations

mean quantities associated directly to the beam's physical properties, such as closed orbit distortions, momentum compaction factor, the betatron and synchrotron tunes, the x-y coupling coefficient, the rms beam sizes, bunch length, and energy spread, etc. etc. Now note that this long list does not contain the auxiliary functions themselves. These functions play an auxiliary role providing us a way to calculate the physical quantities, but they themselves are not physical quantities.

So, in the Courant-Snyder tradition, we have been doing accelerator physics in three steps:

- Step 1: find the transport matrices  $M(1 \rightarrow 2)$  by multiplying element matrices.
- Step 2: compute the auxiliary lattice functions  $\alpha, \beta, \gamma, \psi, \eta, \eta', \mathcal{H}(s)$ , etc. using the transport matrices. (Here for those familiar with electron storage ring optics, I added another auxiliary function  $\mathcal{H}(s)$ .)
- Step 3: compute beam's physical properties using the auxiliary lattice functions.

Not at all to question its monumental impact on accelerator physics, however, the Courant-Snyder formalism is not without weakness. Let me illustrate its weakness from a few different angles below:

- As alluded to earlier, the auxiliary functions themselves don't possess direct physical meanings. They are artifacts. Question arises: is Step 2 above really necessary? We shall see that the answer is negative.
- The Courant-Snyder formalism applies to 1-D dynamics. For example,  $\beta_x$  and  $\beta_y$  lose their meanings when x- and y-motions are coupled, and  $\eta$  and  $\eta'$  become obsolete near a synchrobetatron resonance, etc. Trying to retrofit the Courant-Snyder formalism to deal with these coupled cases is often awkward if not impossible. Again, it will be shown that this retrofitting is also not necessary.
- To establish Step 3 above, we are accustomed to use formulae explicitly involving the auxiliary functions. For example, we use textbook formulae for 1-D closed orbit distortion, or beam sizes in electron storage rings in terms of the  $\mathcal{H}$ -function, etc.[1] But these formulae work only for the 1-D uncoupled cases. In actual applications, we often have to ask what replaces the textbook formulae when they break down? What if there is a skew quadrupole in the storage ring? What if there is a crab cavity? What happens if the tunes are close to or even exactly on a resonance?

 $<sup>^{\</sup>ast}$  Work supported by Department of Energy Contract No. DE-AC02-76SF00515

I hope this illustrates the limitations – some of them very practical and common – of the Courant-Snyder formalism. Facing these limitations, one begins to wonder if there is another way to calculate the beam's physical parameters directly from the transport matrices ( $6\times 6$  with general coupling) without resorting to the auxiliary functions. Admittedly, one price to pay is that we will lose the elegance of the Courant-Snyder representation, but the other advantages may prove worthwhile.

It turns out that indeed it is an old topic to find ways to extend the Courant-Snyder formalism, and many people have tried it. My talk concerns one such effort that was proposed in 1979-81. So please allow me to review an old work,

### J. Appl. Phys. 50(2), 595 (1979) Nucl. Inst. Meth. 180, 29 (1981)

There are of course also important efforts by others with a similar goal. Come to mind immediately (nonexhaustive) are, for example,

F. Ruggiero, E. Picasso, L. Radicati, Ann. Phys. 197, 439 (1990)

D. Barber, K. Heinemann, H. Mais, G. Ripkin, DESY-91-146 (1991)

K. Ohmi, K. Hirata, K. Oide, Phys. Rev. E 49, 751 (1994)

E. Forest, Phys. Rev. E 58, 2481 (1998)

A. Wolski, Phys. Rev. ST Accel. Beams 9, 024001 (2006)

B. Nash, Ph.D. Thesis, Stanford University (2006)

# COURANT-SNYDER REPRESENTATION IS NOT A UNIQUE CHOICE

Let me begin by illustrating that the Courant-Snyder formalism is not unique. This is because by showing it is not unique, I indirectly prove that it, or at least a significant part of it, can only be an artifact.

The basic representation that defines the Courant-Snyder formalism is

$$x(s) = \sqrt{\epsilon \beta(s)} \sin \psi(s), \qquad \psi(s) = \int_{-s}^{s} \frac{ds'}{\beta(s')}$$
 (3)

where  $\psi(s)$  is the betatron phase. The formalism is based on an eigen-analysis (called normal form analysis in another context). What one intends to do is to look for a coordinate transformation from (x,x') of Eq. (1) to (u,u'), in such a way that the complicated dynamics of (x,x') in the accelerator lattice becomes simple uniform rotation on a circle in the (u,u') space. In fact, the transformation from (x,x') to (u,u') is well-known,

$$\begin{bmatrix} u \\ u' \end{bmatrix} = \begin{bmatrix} \frac{1}{\sqrt{\beta}} & 0 \\ \frac{\alpha}{\sqrt{\beta}} & \sqrt{\beta} \end{bmatrix} \begin{bmatrix} x \\ x' \end{bmatrix} = \begin{bmatrix} \frac{x}{\sqrt{\beta}} \\ \frac{\alpha x + \beta x'}{\sqrt{\beta}} \end{bmatrix}$$
(4)

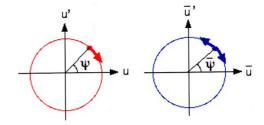


Figure 1: Normailzed coordinates in the Courant-Snyder (red) and the alternative (blue) conventions.

But there are actually an infinite number of ways to parametrize a normal form transformation; Eq. (4), chosen by Courant and Snyder, is just one of them that is particularly elegant.

Investigating a little bit further, one then finds that, even for the sake of elegance, the choice (4) is not unique. It turns out that there exists another equally elegant choice for normal form transformation:

$$\begin{bmatrix} \bar{u} \\ \bar{u}' \end{bmatrix} = \begin{bmatrix} \sqrt{\gamma} & \frac{\alpha}{\sqrt{\gamma}} \\ 0 & \frac{1}{\sqrt{\gamma}} \end{bmatrix} \begin{bmatrix} x \\ x' \end{bmatrix} = \begin{bmatrix} \frac{\gamma x + \alpha x'}{\sqrt{\gamma}} \\ \frac{x'}{\sqrt{\gamma}} \end{bmatrix}$$
 (5)

With this choice, particle motion in the (u, u') space also follows a nice simple circle. In this case, instead of Eq. (3), the basic transformation we introduce looks like

$$x'(s) = \sqrt{\epsilon \gamma(s)} \sin \bar{\psi}(s), \qquad \bar{\psi}(s) = \int^{s} \frac{K(s')ds'}{\gamma(s')}$$
(6)

where now the betatron phase is given by  $\bar{\psi}(s)$ .

Figure 1 shows a comparison between the normalized coordinates in the familiar Courant-Snyder and the alternative conversions. Figure 2 shows the difference between the Courant-Snyder functions for a FODO cell, as well as the alternative betatron phase  $\bar{\psi}(s)$ . One sees that the betatron phases  $\psi$  and  $\bar{\psi}$  indeed look very different. For example,  $\psi$  advances when the particles goes through a drift space, while  $\bar{\psi}$  stands still in a drift space and advances only when going through a quadrupole. Also,  $\psi$  always advances monotonically, while  $\bar{\psi}$  advances going through a focusing quadrupole and goes backwards going through a defocusing quadrupole.

Had Courant-Snyder chosen Eqs. (5) and (6) for their classic paper, today we would be using a different accelerator physics language. We would not recognize many derivations in our textbooks. And yet, both representations would give identical results for all physical quantities.

### REPLACING THE LATTICE AUXILIARY FUNCTIONS BY EIGENVECTORS

At this point, it is natural to contemplate the possibility of replacing all the auxiliary lattice functions by the eigenvectors of the transport matrices, as sketched in the following:

Conventional scheme:

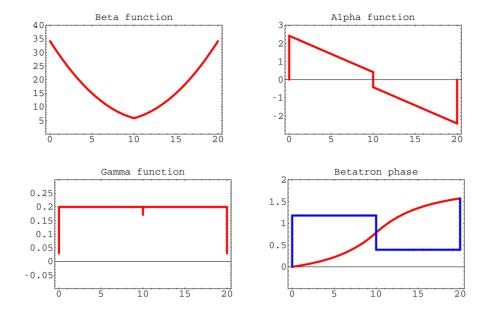
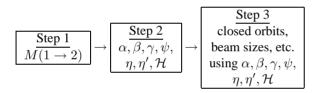
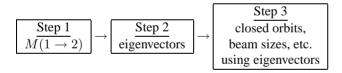


Figure 2: The familiar Courant-Snyder functions  $\beta(s)$ ,  $\alpha(s)$ ,  $\gamma(s)$  and  $\psi(s)$  for a FODO cell are shown in red. The blue curve gives the alternative betatron phase  $\bar{\psi}(s)$ .



Eigenvector (SLIM) scheme:



Note that the set of all eigenvalues and eigenvectors contains all the information contained in a transport matrix (which, let me remind, is  $6\times 6$  and generally coupled). There is no loss (and of course also no gain) of information by resorting to the eigen-analysis. The eigenvector scheme has the advantage that it deals readily with the weakness of Courant-Snyder formalism mentioned earlier.

Incidentally I shall call this replacement scheme the SLIM formalism, following the name of an early computer code. Using this approach, hopefully storage ring design codes can become slimmer.

In the SLIM analysis, we aim for a single computing framework that covers a range of situations. No assumptions are made on the  $6 \times 6$  transport matrices other than those imposed by fundamental physics such as Liouville theorem. RF cavities are considered longitudinal focusing elements, just like quadrupoles do in the transverse motion. A crab cavity acts as a y-z or x-z coupling element

as a skew quadrupole acts as a x-y coupling element. Synchrotron tune does not have to be small, and the tunes can be near any combination of linear resonances. Therefore, in the SLIM analysis, the following cases are treated the same way on equal footing:

- Betatron motion and synchrotron motion
- Coupled case and uncoupled case
- Near resonances and away from resonances
- Spin motion and orbital motion
- Orbital resonances and depolarization resonances

While applications cover a wide range, there is only one straightforward framework of actual computation. The original SLIM program, when first written, had only 1000 lines.

# CALCULATING PHYSICAL QUANTITIES USING EIGENVECTORS

I need to demonstrate how to calculate the physical quantities in SLIM. To do this, the state vector first needs to be generalized to become 6-dimensional,

$$Z = \begin{bmatrix} x \\ x' \\ y \\ y' \\ z \\ \delta \end{bmatrix}$$
 (7)

Given the linear optics of a storage ring, one first calculates the  $6\times 6$  transport matrices  $M(s\to s+C)$  for one turn around position s by multiplying element matrices around the storage ring. Let me illustrate the SLIM calculation by a few examples.

Tunes The six eigenvalues

$$e^{\pm i2\pi\nu_k}, \qquad k = I, II, III$$
 (8)

immediately give three tunes  $\nu_{I,II,III}$ . In the nominal case, they are the horizontal, vertical, and synchrotron tunes. In case of an arbitrary coupled system, they are the tunes of the three eigenmodes.

Each eigenmode also has an eigenvector. The six eigenvectors are  $E_{I,II,III}$  and  $E_{I,II,III}^*$ . As mentioned, all beam dynamics contained in the transport matrices are now contained in these eigenvalues and eigenvectors. Our next job is then to construct all remaining physical quantities out of these eigenvectors, without resorting to other auxiliary lattice functions.

Closed orbits Once all the orbital perturbations are given in the lattice, the closed orbit is calculated simply from the condition that the resulting closed-orbit vector (7) closes onto itself after one complete turn.

This result should not be taken too lightly. It should be emphasized that what one finds here is an orbit in the 6-D phase space. In the nominal uncoupled case, its 1-st and 3-rd components give the usual  $\Delta x$  and  $\Delta y$ . But it contains a lot more, such as x-y coupled closed orbit, synchrobetatron coupled orbit, orbits generated by localized RF cavities, the longitudinal closed orbit  $\Delta z$ , and the energy shift closed orbit  $\Delta \delta$ . It also contains some hidden useful information, such as the momentum compaction factor  $\alpha_c$ , and the total synchrotron radiation energy loss  $U_0$ , both in the presence of general coupling. It is possible that some additional, more subtle effects have yet to be explored further utilizing this flexibility.

Coupling effects Once the closed orbit is obtained, sextupoles can be included by linearizing them around the closed orbit.

Linear coupling and linear resonances, whether x-y or synchrobetatron in nature, are treated on equal footing. When we calculate the beam parameters, these coupling effects are included automatically and no approximations such as weak coupling are necessary.

As one example, a crab cavity, an element not readily treated by the conventional analysis, is a straightforward application here. All one has to do is to include these coupling elements in the transport matrices. Subsequent calculations of physical quantities will then include their effects.

Radiation damping times Radiation damping originates from two effects. One is that in a bending magnet, a particle with higher (lower) energy will lose more (less) energy 09 Opening, Closing and Special Presentations

due to synchrotron radiation. The other is that in an RF cavity, the transverse orbital angles will be slightly reduced because the acceleration is purely longitudinal. These effects are easily incorporated by slightly modifying the transport matrices of the bending magnets and the RF cavities. Having done so, the six eigenvalues now become

$$e^{-\alpha_k \pm i2\pi\nu_k}, \qquad k = I, II, III$$
 (9)

where the additional parameters  $\alpha_{I,II,III}$  are the radiation damping constants for the three eigenmodes. The radiation damping sum rule is automatically satisfied.

In the nominal calculation using auxiliary functions, the traditional way to calculate these constants involve the calculation of the partition number  $\mathcal{D}$ . It then becomes a dubious venture how to extend that calculation when there is, for example, a skew quadrupole, or when  $\nu_x + \nu_s = k$ . In contrast, the SLIM approach offers a direct calculation in an arbitrary linear environment. It is really simple and is exact.

Equilibrium beam sizes in an electron storage ring When a photon of energy u is emitted, the emitting electron suffers a sudden quantum excitation on its state vector by an amount

$$\Delta Z = \begin{bmatrix} 0 \\ 0 \\ 0 \\ 0 \\ 0 \\ -u/E_0 \end{bmatrix} \tag{10}$$

where  $E_0$  is the nominal design energy of the electron. Once the eigenvectors  $E_k$  are known, this quantum excitation can be decomposed into a linear sum of these eigenstates, i.e.

$$\Delta Z = \sum_{k=\pm I, II, III} e_k E_k$$

$$e_k = -i(u/E_0) E_{k5}^*$$
(11)

By balancing the quantum excitations of these eigenmodes with their respective radiation damping, one then obtains the three equilibrium eigen-emittances,

$$\epsilon_k = \frac{55}{48\sqrt{3}} \frac{r_e \hbar \gamma^5}{m_e c \alpha_k} \oint ds \frac{|E_{k5}(s)|^2}{|\rho(s)|^3}$$
 (12)

The second moments of the equilibrium beam distribution are then given by

$$\langle Z_i Z_j \rangle = 2 \sum_{k=I,II,III} \epsilon_k \operatorname{Re}[E_{ki} E_{kj}^*]$$
 (13)

In a linear system, the beam distribution is strictly Gaussian, and the 21 quantities in (13) completely specify the equilibrium distribution, and therefore the sizes and shapes, of the beam in the 6-D phase space. As promised, the eigenvectors replace the  $\mathcal{H}$ -function, and that the result applies to general  $6\times 6$  coupled system.

04 Prize Presentation

Table 1: Analogy between the mechanism for equilibrium beam emittances and mechanism for equilibrium level of spin polarization.

	Diffusion	$\longleftrightarrow$	Damping	Beam property
Orbital motion	Radiation damping	$\longleftrightarrow$	Quantum excitation	Emittances
Spin motion	Radiative polarization	$\longleftrightarrow$	Spin diffusion	Polarization

### ADDING SPIN DYNAMICS

Once a generalization to 3-D dynamics is made, one may take one more step. A proton or an electron has a 4-th dimension in its dynamics. In addition to x-, y- and z-motions, it also has a dynamics involving its spin. By adding spin as its 4-th dimension, and extending the eigenanalysis from 6-D to 8-D, the SLIM formalism also calculates the spin properties of the beam.

To do so, we consider the state vector, now 8-dimensional.

$$Z = \begin{bmatrix} x \\ x' \\ y \\ y' \\ z \\ \delta \\ \alpha \\ \beta \end{bmatrix}$$
 (14)

where  $\alpha$  and  $\beta$  are the two components describing the deviation of the spin of a particle from its nominal (usually vertical, but does not have to) direction. The transport matrices are now  $8\times 8$ . In addition to the three eigentunes in Eq. (8), there is now a 4-th eigentune,

$$\nu_{IV} = \text{spin precession tune}$$
 (15)

The reason that the SLIM formalism is particularly suitable to deal with spin dynamics is the fact that spin motion couples intimately, and in a rather complicated manner, to the orbital dynamics, and SLIM is particularly useful here because it simply treats spin motion and orbital motions on an equal footing, and treats coupled and non-coupled motions also in one single framework.

The equilibrium polarization of an electron beam is therefore determined the same way as the equilibrium beam sizes are calculated. After an emission of a synchrotron radiation photon, the state vector of an electron suffers a sudden impact

$$\Delta Z = \begin{bmatrix} 0 \\ 0 \\ 0 \\ 0 \\ 0 \\ -u/E_0 \\ 0 \\ 0 \end{bmatrix} \tag{16}$$

We then decompose this impact vector into a sum over eight eigenvectors. The last two component, projected to the two spin eigenvectors, represent the quantum excitation of synchrotron radiation onto the spin motion. By balancing this quantum spin diffusion against radiative polarization, one then obtains the equilibrium level of beam polarization in the same way we obtain the equilibrium beam emittances by balancing the quantum excitation again radiation damping, as illustrated in Table 1.

### **SUMMARY**

In learning accelerator physics, there is no substitute to first learn the elegant Courant-Snyder formalism for the 1-D case. In actual accelerator applications, often one needs to deal with more complicated 2-D and 3-D cases. For those applications, it is not a good idea to confine ourselves to the Courant-Snyder formalism and try to generalize the  $\beta$ -functions. Instead, one should utilize eigen-analysis of the transport matrices. In doing so, one can deal with coupled multi-dimensional cases readily, including the 4-D cases when spin dynamics is also included, in a rather straightforward manner.

Finally, I would like to thank the European Physical Society Accelerator Group again for awarding me this great honor of a Wideröe Prize.

### REFERENCES

### [1] There are many such examples:

$$\begin{array}{ll} \text{Momentum} \\ \text{compaction} \\ \text{factor} \\ \\ \text{Closed orbit} \\ & \Delta x = \frac{\theta_k \sqrt{\beta_k \beta}}{2 \sin \pi \nu_x} \cos[\pi \nu_x - |\psi - \psi_k|] \\ \text{Beam size} \\ & \sigma_x^2 = \sigma_{x,\beta}^2 + \sigma_\delta^2 \eta^2 \\ & \frac{\sigma_{x\beta}^2}{\beta} = \frac{55}{32\sqrt{3}} \frac{\hbar}{mc} \frac{\gamma^2}{1-\mathcal{D}} \frac{\oint \frac{\mathcal{H} ds}{|\rho|^3}}{\oint \frac{ds}{\rho^2}} \\ \\ \text{Damping} \\ \text{partition} \\ & \mathcal{J}_x = 1-\mathcal{D}, \quad \mathcal{J}_y = 1, \quad \mathcal{J}_s = 2+\mathcal{D} \\ \\ \mathcal{D} = \frac{\oint \frac{\eta ds}{\rho} (2K + \frac{1}{\rho^2})}{\oint \frac{ds}{\rho^2}} \\ \end{array}$$