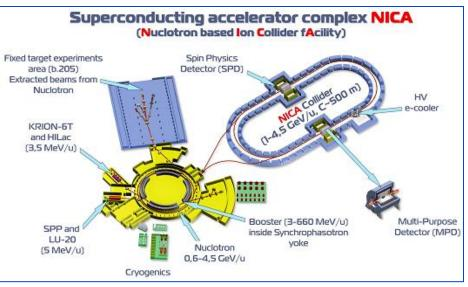
THE NEW OPTION OF FRONT END OF ION LINAC

A. Kovalenko, JINR, Dubna, Russia A. Kolomiets, ITEP, Moscow, Russia

NICA Project at JINR

The two injectors intended:

- Heavy ions 0.16< Z/A <0.33
- Protons/light ions (0.33 ≤ Z/A ≤ 1) (including polarized p- and d- beams)

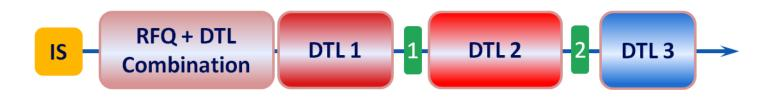


The two accelerator chains are realized:

- Heavy Ion Source KRION-6T → Heavy Ion Linac → Booster → Nuclotron → Collider;
- The sources (p, d (including polarized), light ions) \rightarrow modernized existing linac LU-20 \rightarrow Nuclotron \rightarrow Collider.

The main goal of the work is design of compact and efficient linac that can be considered as light ion injector option for NICA project and also for other applications (say, medical synchrotrons).

Layout of Injector



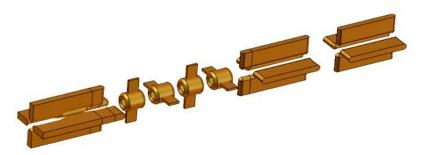
RFQ Parameters

Parameter	Value
Accelerating frequency, MHz	109.0
Voltage between the vanes and tubes, kV	132.0
Average radius, mm	7.50
Thickness of the electrodes, mm	5.25
Maximum modulation coefficient	2.0
Betatron phase advance at the focusing	36
period (minimum), deg.	
Transverse acceptance (normalized),	0.42
cm·mrad	
Regular RFQ length, m	3.0
Total combination length, m	3.55
Output beam energy, MeV/u	0.82
Injection energy, MeV/u	0.03
Beam transmission @ $I = 10 \text{ mA}$	95%
Maximum electric field at the electrodes	227
surface, kV/cm	

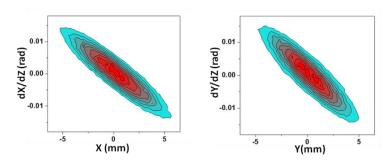
Parameters of DTL Cavities

Parameter	DTL 1	DTL 2	DTL 3
Frequency, MHz	109	109	218
Aperture, mm	10.0	10.0	10.0
Number of acceleration	10	13	11
gaps			
Electric field at the drift	230	230	230
tube surface, kV/cm			
Gap length, mm	30.0	50.0	50.0
Gap voltage, kV	600.0	700.0	700.0
Cavity length, mm	830	1605	1200
Output energy, MeV/u	2.58	5.06	10.72

RFQ Output



The main feature of the RFQ is the new approach to the beam formation at the RFQ output that provides converging beam in both transverse planes as well as in longitudinal one. It is achieved by adding after regular RFQ vanes several drift tubes and RF quadrupoles that act as triplet. RFQ output beam can be directly injected into DTL cavity.

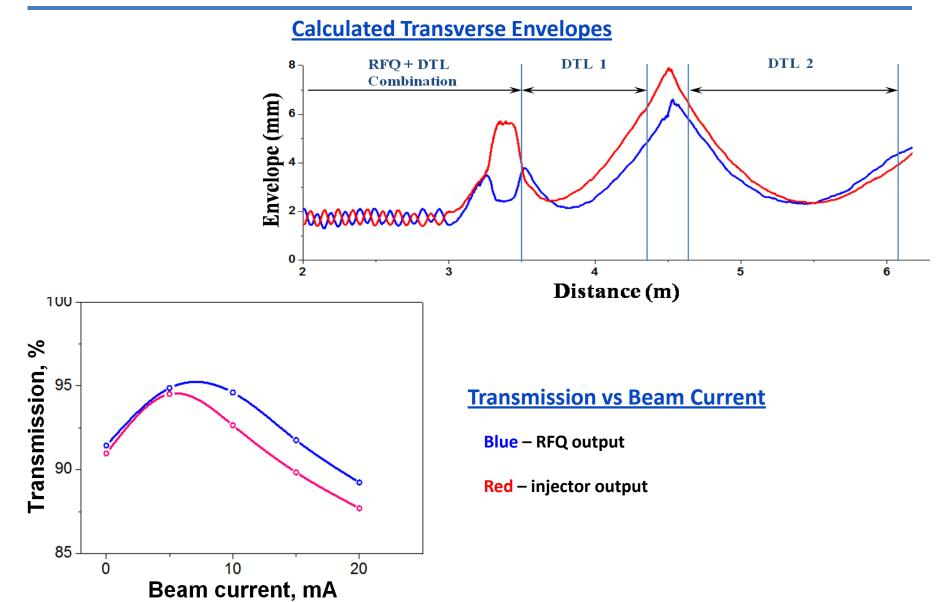


Calculated Emittances at RFQ Output

Beam β_x β_v current. $\alpha_{\rm v}$ α_{v} m/rad m/rad mA 0 5 10 1.82 0.656 1.95 0.468 2.04 2.40 0.494 0.767 2.00 2.63 0.833 0.484 15 2.04 1.96 0.477 0.650

Twiss Parameters at RFQ Output

Beam Simulation Results



Summary

Results of development and computer study of light ion injector for NICA project show that proposed combination of RFQ and Hybrid structure provides beam with parameters required for direct injection into following DTL cavity.

Injector with total length $L_{tot} = 6$ m accelerates ions with Z/A = 0.33 up to an energy of W = 5 MeV/u. Accelerating structures are designed for conservative surface field $E_s \le 230$ kV/cm to guarantee reliable operation.

This approach allows designing injector front end without MEBT with additional focusing and rf elements. It can be useful option for designing of new ion linacs including carbon ions and protons injector of medical synchrotron as well.