

# MATLAB CONTROL APPLICATIONS EMBEDDED INTO EPICS PROCESS CONTROLLERS (I AND THEIR IMPACT ON FACILITY OPERATIONS AT PAUL SCHERRER INSTITUTE

## P. Chevtsov (PSI), T. Pal (PSI), M. Dach (Dach Consulting GmbH)

## Introduction

EPICS Channel Access (CA) servers (associated with Input-Output Controllers or IOCs) are well suited for interacting with sensors and actuators engaged in the control system. However, basic EPICS doesn't provide powerful standard options for dealing with sophisticated algorithms, which can be used on the IOC directly to process data obtained from sensors and to control actuators. Some simple available means include the calculation (calc) record with embedded elementary mathematical operations and the pid record for typical proportionalintegral-derivative control functions. If more advanced mathematical calculations are required, then the dedicated procedures must be written. It can be either a C code to be implemented as a process function of a subroutine (sub) record or a state notation language (SNL) program. Very powerful data processing and modeling features are provided by MATLAB, which is used in research organizations worldwide. In particular, PSI scientists and engineers have a long successful experience with MATLAB applications dealing with control system data. MATLAB is deployed at PSI as an integrated part of the well-established EPICS based data management environment. The access to control system data, which are associated with EPICS records and referenced as channels, is provided by two in-house developed interface packages: Java based ca matlab and C/C++ based MOCHA/CAFE. The last one, for instance, makes all basic CA functionalities available for MATLAB programs in terms of simple and transparent commands. To get the value from a channel with a specified name, one can use the following command: value = caget('channel name'). Similarly, to set the control parameter represented by some channel name equal to the required value the next command can be used: caput('channel name', value). MATLAB codes are interpreted and executed line by line, which makes it an ideal tool for application prototyping and testing. The performance of the MATLAB programs versus their C program equivalents is, however, questionable. With all its great features, MATLAB is a good solution for "off-line" data analysis applications where a deterministic time response is not mandatory. However, to be useful for real "on-line" data processing applications, MATLAB, with its simplicity of the code development and maintenance, has to be combined with the C code performance and real-time data management mechanisms. The paper describes a way how to implement such a combination in the context of the EPICS CA server closed loop control.

Two other scripts do the post-processing of the C code generated by the MATLAB Coder. The first post-processing script (coderPostprocessor.sh), converts the generated code into a suitable aSub record process function. The script also

- generates the EPICS database associated with the aSub record, which has input and output links filled with all channels involved,

- generates a standard IOC startup script to load the aSub record related database, which was generated in the previous step,

- creates a makefile to compile/cross-compile the C code, and

- produces all header files and C files, which are required for the final compilation/crosscompilation.

## MATLAB PROGRAM INTRACTION WITH EPICS **BASED CONTROL SYSTEM**

The second post-processing script (coderPostprocessor snl.sh) inserts the C generated code into a standard SNL skeleton provided by the MCCCT. The script also

- creates a makefile to compile the produced SNL program,

- generates a standard IOC startup script that loads a shared library associated with the resultant SNL program, and

- produces a standard IOC SNL startup script that launches the SNL program.

The MCCCT solution looks very attractive for MATLAB/EPICS developments. The original MATLAB code, which is easy to test and maintain, can be used for prototyping, while the generated C code can be used as a production version to be embedded in the dedicated EPICS CA server. We note that the SNL part of the MCCCT solution is especially efficient for MATLAB programs doing data processing and control actions in infinite loops.

Some more MCCCT details can be found in the Appendix.

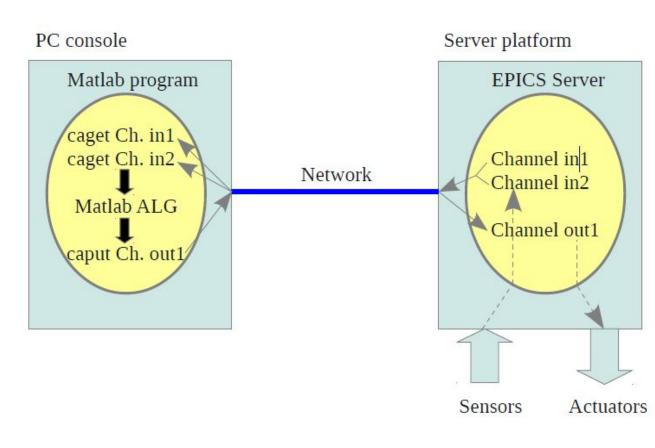
## CONCLUSION

The automated tool for converting MATLAB based controls algorithms into C codes has been in use at PSI for about two years. Based on this tool a number of MATLAB applications dealing with the supervisory of SwissFEL subsystems, such as diagnostics and lasers, were converted and embedded into the IOCs handling sensors and actuators directly. The resultant impact on the machine operations is clearly noticeable, which contributes to the overall machine stability.

All control network traffic associated with the communication of such applications with IOCs is eliminated. This is especially important in conditions of SwissFEL operations when the network is heavily loaded not only by a wide variety of control tools used on-line but also by the beam synchronous data acquisition system running at 100 Hz.

After conversion, original MATLAB applications do not have to run on PC consoles anymore. This solves Linux system administrator problems related to the execution of these applications on PC consoles and frees the PC resources for other tasks. Besides, as parts of the IOC software, the converted applications get the around the clock support from the control system team, which ensures their reliable run during SwissFEL operations.

Talking directly to controls hardware, embedded MATLAB applications are much faster than their



MATLAB programs at PSI are mostly used in closed loop control applications as illustrated on the left.

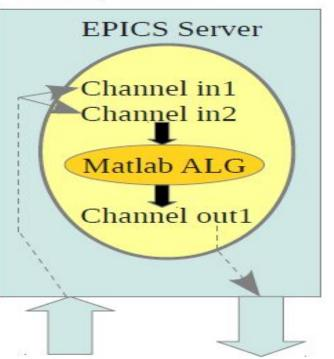
Data flows and processing are done as following. The EPICS CA server feeds the input (in) channels with data from sensors. The MATLAB program, which runs on a PC console, obtains data from these channels via the computer network and performs all necessary data processing calculations.

After calculations, the result data are sent via the network to the appropriate EPICS output (out) channels and further to the corresponding actuators.

The performance of this system depends on several factors. The Ethernet based computer network, which connects clients and servers, is a definitely weak point. By its nature, the network introduces time latencies and jitters while sending data either way, which makes it not time deterministic and, as a result, not optimal for closed loop control applications. Besides, PC consoles housing MATLAB applications and running under Linux or Windows OS also contribute to the overall not time deterministic system behavior.

A proposal that minimizes unwanted delays for data flows in the above mentioned scenario is shown on the right. The MATLAB based program is moved from the console PC directly to the IOC. This allows one to simplify inter-connections between system components and significantly increase the system performance. The basic MATLAB package has the MATLAB Coder, which produces a C code from a MATLAB program. According to MathWorks specifications, the resultant C code is functionally equivalent to the original MATLAB program.

#### Server platform



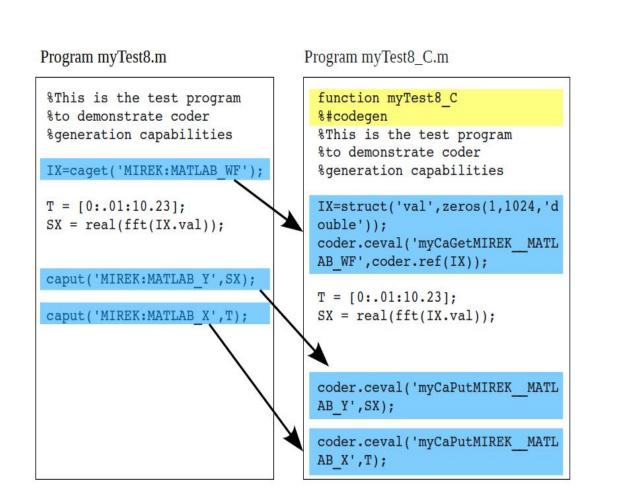
original versions. An average execution time of control loops was reduced up to 5-10 times. For instance, in case of electro- optical modulator bias scans for SwissFEL bunch arrival time monitors this time was reduced from 75 to 15 seconds.

Further developments of the presented technique will be concentrated around MATLAB Simulink applications and embedding initial MATLAB algorithms into FPGA modules.

#### **Appendix (How it works)**

#### MATLAB /home/ioc/MATLAB-TEST program myTest8.m

>cd /home/ioc/MATLAB-TEST >coderPreprocessing.sh myTest8.m

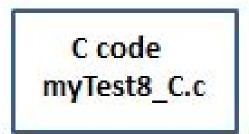


>Creating myTest8\_C.m based on myTest8.m for further MATLAB codegen processing >Inserting function name myTest8 C >Inserting %#codegen directive

>Examining EPICS server(s) to substitute caget calls >Examining EPICS server(s) to substitute caput calls

>Substituting caget and caput with coder.ceval entries >1. myTest8.m -> myTest8 C.m [READY]

>Starting Matlab version 2015a with the command: >codegen -c -report myTest8\_C >Please be patient, it can take a while...



>Matlab Coder has generated "C" code myTest8\_C.c successfully > [1] post-process c code for aSub record usage or

Actuators Sensors

The original MATLAB programs can be launched on selected computer platforms under Windows, Linux or Mac OS. The embedded systems, which use ARM, Power PC or MIPS processors, cannot run MATLAB codes directly but the C code generated by the MATLAB Coder can be compiled or cross-compiled for all those architectures.

Imagine that the C code is generated from a MATLAB program. How to embed it into the IOC?

One possible way is to make it a part of an EPICS sequencer (SNL) program.

Another way is to use a standard Array Subroutine (aSub) EPICS record. In this case, the input (inp) links of the aSub record are associated with EPICS channels, which are used in the original MATLAB program in the context of caget calls. The output (out) links of this record replace caput calls. The C code generated by the MATLAB Coder is encapsulated by the process function of the record.

To realize these two ideas, an automated tool for converting MATLAB based controls algorithms into C codes was created. The tool is called the MATLAB to C Controls Conversion Tool (MCCCT). Its core consists of three Linux shell scripts.

One script (coderPreprocessor.sh) does the MATLAB program pre-processing. It acts on the original MATLAB program and prepares it for the C code generation. The main goal is to replace all caget and caput calls with the entries required by the aSub record or SNL program. In addition, this script determines the type and number of elements for EPICS channels used by the original MATLAB program.

#### > [2] post-process c code to be embed into SNL program >Type [1 | 2 | ENTER -> exit ] for further processing:

If "1" is typed then the corresponding postprocessing script coderPostprocess.sh generates the EPICS database and files supporting the aSub record.

>Generating EPICS database: >1. myTest8\_C.subs [READY] [READY] >2. myTest8 C.template >Generating EPICS aSub record header and dbd files: >1. codegen/lib/myTest8\_C/myTest8\_C\_aSub.h [READY] >2. codegen/lib/myTest8 C/myTest8 CInit.c [READY] >3. codegen/lib/myTest8\_C/myTest8\_C.dbd [READY] >4. codegen/lib/myTest8\_C/Makefile [READY] >5. codegen/EPICS\_APP/myTest8\_C/ [READY] > codegen/lib/myTest8\_C/myTest8\_C.c is ready to be cross-compiled >Do you want to compile and link the "C" code for EPICS IOC? >[ c -> compile | ENTER -> exit ]

If "2" is chosen then the second postprocessing script coderPostprocess\_snl.sh inserts the generated C code into a standard MCCCT SNL skeleton and creates files supporting the SNL program.

>Generating EPICS startup.script(s) and SNL related files >1. codegen/lib/myTest8\_C/myTest8\_C\_mTypes.h [READY] >2. codegen/lib/myTest8\_C/myTest8\_C.stt [READY] >3. codegen/lib/myTest8 C/Makefile [READY] >4. codegen/EPICS\_APP/myTest8\_C/startup.script\_myTest8\_C [READY] >5. codegen/EPICS\_APP/myTest8\_C/start\_seq.script\_myTest8\_C [READY] >codegen/lib/myTest8\_C/myTest8\_C.stt is ready to be cross-compiled >Do you want to compile and link this code for EPICS IOC? >[ c -> compile | ENTER -> exit ]

At the end of the compilation/cross-compilation process, all necessary shared libraries are created, the corresponding EPICS database support structure (template, substitution and startup.script files) is generated and gets ready for downloading into the IOCs.