



## ECR Plasma Physics and Production of Highly Charged Heavy Ion from MS-ECRIS

S. Gammino for the ISIBHI collaboration

INFN- GSI- GANIL- CEA- JYFL- KVI - TSL- CERN- NIPNE - IKF

Santo Gammino

18th Int. Conf. on Cyclotrons & Appl., Oct. 5th, 2007, Giardini Naxos



# Outline



- 1. The ECR laws and their limits: experimental evidences.
- The 3<sup>rd</sup> generation ECRISs and the status of the MS-ECRIS source.
- 3. Possible future steps with MS-ECRIS and beyond.
- Warning: usually invited speakers give answers, I will often pose questions...

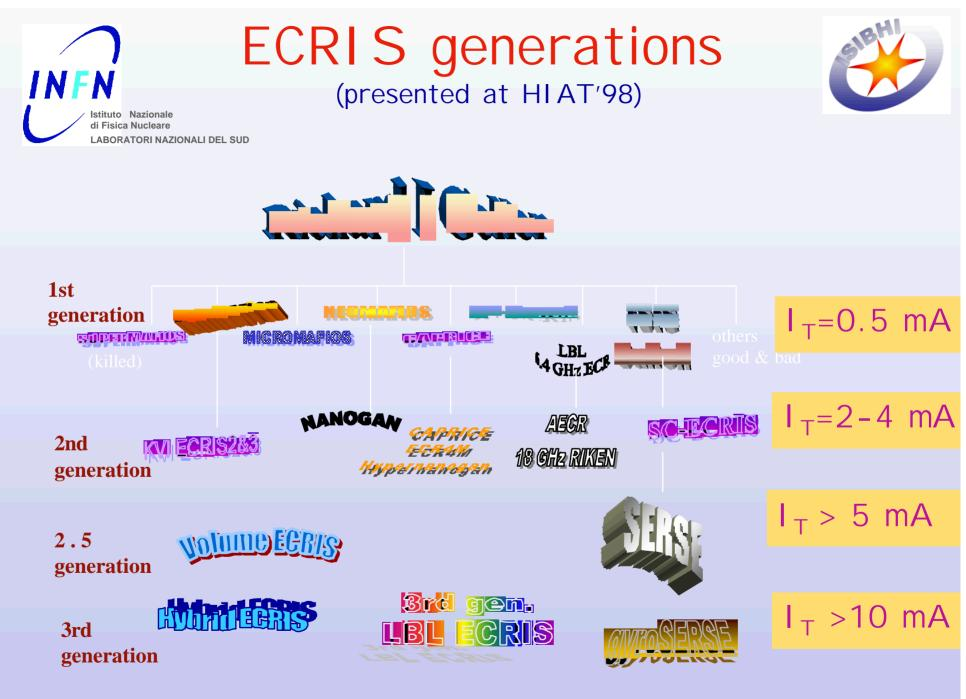


Intense beams of highly charged heavy ions



- Intense beams: study of rare processes (RIBs, SHE).
- Highly charged ions -->> higher energy for cyclotron beams.
- Heavy ions (particularly metals) are needed.

These requests may be fulfilled by 3<sup>rd</sup> generation
 ECRIS (f > 24 GHz, B > 3 T).



Santo Gammino

18<sup>th</sup> Int. Conf. on Cyclotrons & Appl., Oct. 5th, 2007, Giardini Naxos 4





- Up to recent times, the continuous improvements of magnet technology and RF generators technology have guided the steps towards the use of higher magnetic field and higher microwave frequency to heat the electrons via the ECR heating.
- A simple scaling of frequency and magnetic field according to the Geller's scaling laws cannot be continued 'ad libitum' as we are near the limit of magnets' technology.
- Additional limitation: ECR plasma physics is not completely understood.

### Istituto Nazionale di Fisica Nucleare LABORATORI NAZIONALI DEL SUD

#### Scaling laws, High B mode, Golovanivsky plot

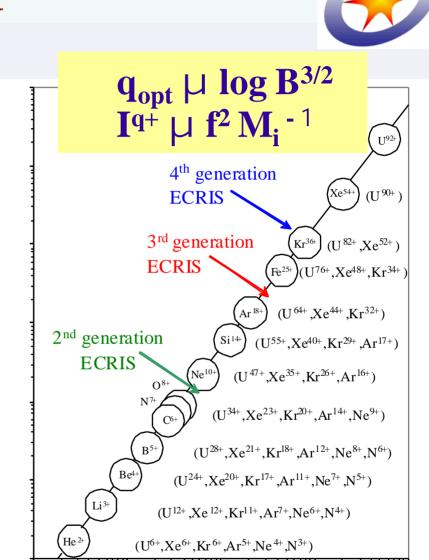
ิ**ต** T (cm<sup>-3</sup> sec)

a) the radial magnetic field value at the plasma chamber wall must be B<sub>rad</sub>
<sup>3</sup> 2 B<sub>ECR</sub>;

b) the axial magnetic field value at injection must be about  $B_{inj} \gg 3B_{ECR}$  or more;

c) the axial magnetic field value at extraction must be about  $B_{ext} \gg B_{rad}$ ;

d) the axial magnetic field value at the minimum must be in the range  $0.30 < B_{min}/B_{rad} < 0.45.$ 



 $T_{opt}$  (eV)



# Scaling to 3<sup>rd</sup> and 4<sup>th</sup> generation ECRIS



If we consider a simple scaling law for the magnetic field and frequency, we obtain 3-5 T for the 3<sup>rd</sup> generation ECRIS and 28-37 GHz operational frequency; 6-8 T for the 4<sup>th</sup> generation and 56-75 GHz frequency.

The former case is still within the existing technology of magnets and RF generators. The latter case it is not for the magnets, as these field can be obtained only with Nb<sub>3</sub>Sn magnets, but maybe it will be in the next decade (progresses are ongoing).



### Microwave power



It is not also for microwave generators, as a generator of the right frequency (40 to 60 GHz) and power (in the range of tens of kW), working in cw mode, has to be built 'ad hoc'.

Power is a major issue, in fact following a simple scaling laws

 $\mathbf{P} = \mathbf{V} \mathbf{E}_{\mathbf{e}} \mathbf{n}_{\mathbf{e}} / \mathbf{t}_{\mathbf{e}}$ 

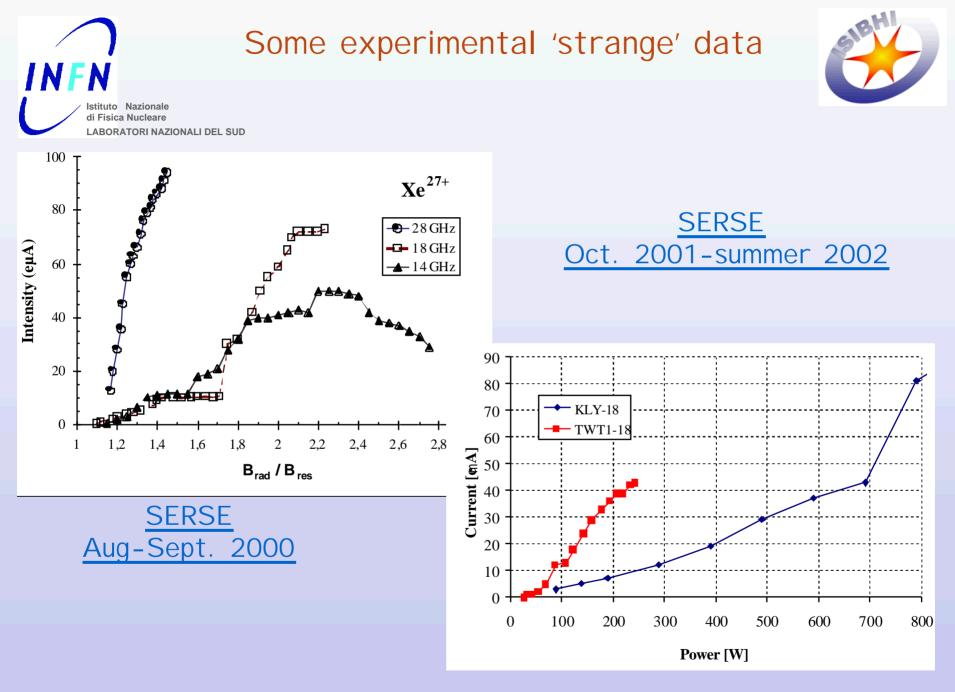
for a 4th generation ECRIS we would need more than 50 kW!





For MS-ECRIS and for the next generation of ECR sources it will be necessary to <u>master critical issues of plasma physics</u> to fully exploit their characteristics. Even if relevant technological achievement may provide higher confining field and higher power/frequency microwave generators, they will be not useful without the competent <u>understanding of non-</u> <u>linear effects</u> arising in the ECRIS plasma.

These considerations are reinforced by experimental results:

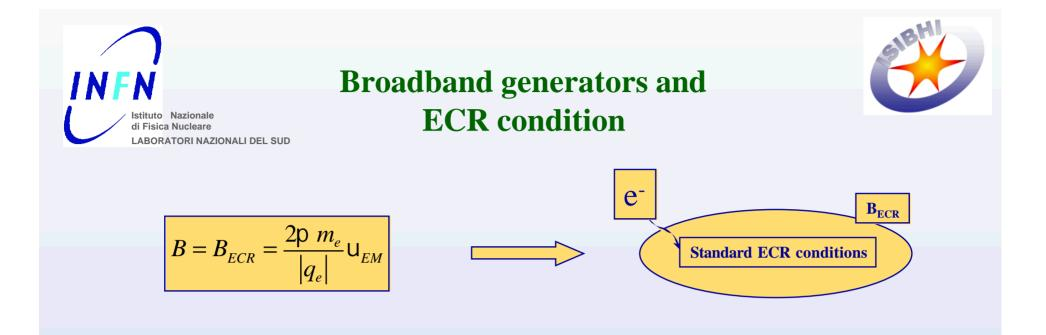




#### There is something except HBM and scaling laws



- The explanation was found in the assumption that microwaves injection and coupling to the plasma as well as ECR heating is not a simple matter of 'brute force' but the way that microwaves are injected is important.
- L. Celona proposed different schemes of microwaves injection at ECRIS'04 workshop at LBNL.



#### When TWT is used VOLUME EFFECT takes place?

$$\begin{cases} B_1 = \frac{2pm_e}{|q_e|} (U_{EM} - \Delta U) \\ B_2 = \frac{2pm_e}{|q_e|} (U_{EM} + \Delta U) \end{cases}$$



From the talk given by L.Celona at ECRIS'04



•SERSE test with broad frequency spectrum (continuous and discrete)

•White noise generator

•Test with a passband filter (able to withstand the full power of the microwave generator) to select exactly the needed bandwidth.

- •Accurate modelling of the phenomena.
- •Development of broadband microwave generator (e.g. GyroTWT) is requested.



#### Broader resonance or something else?



The explanation in terms of a broader resonance related to the broad bandwidth of the amplifier was not fully convincing: it does not explain the different results when different sources operate in Two Frequency Heating mode.

An experiment with White Noise Generator, was successfully carried out by a JYFL-ORNL collaboration in 2005 (Y. Kawai et al, Rev.Sci.Instr. 77,03A331).

An improvement of a factor 2-3 was obtained for the current of the highest charge states produced by a old 6.4 GHz ECRIS (the amount of power was only about 200 W).

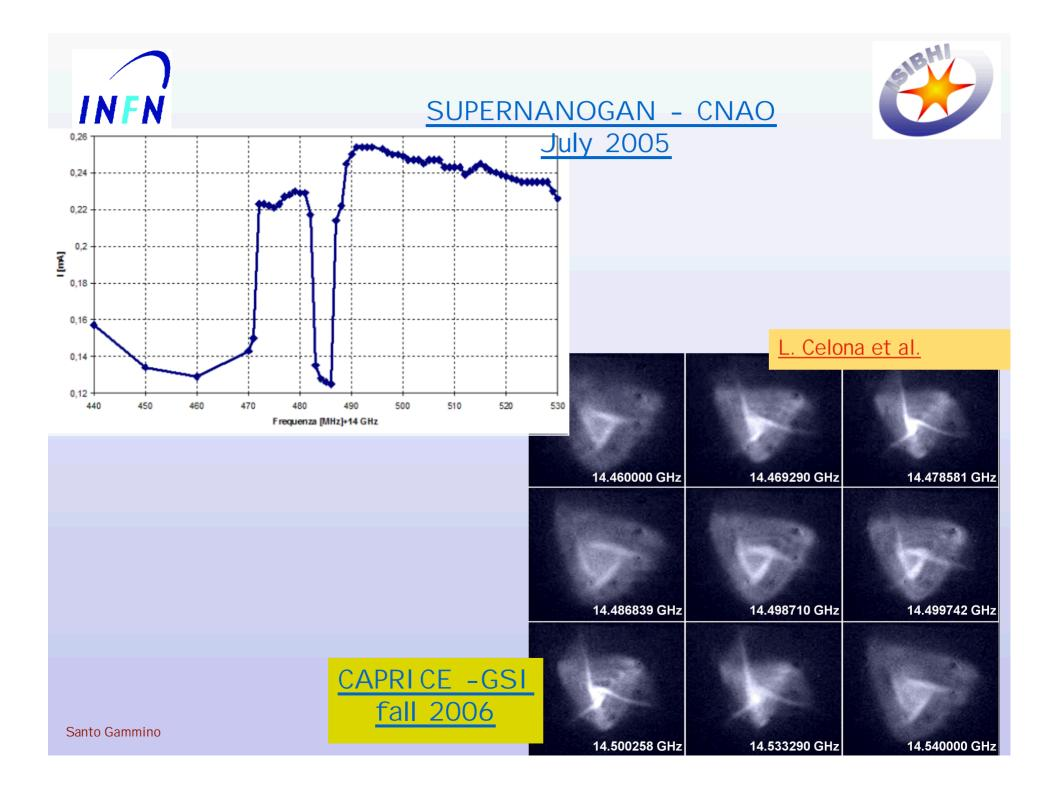


## Frequency tuning effect



In the meantime the need to define the ideal position of the waveguide ports in MS-ECRIS made necessary to study the shape of modes excited inside the plasma chamber; a parallel study about the effectiveness of the ECR heating in the case of the SERSE source made clear that the important figure is not the maximum field in the plasma chamber but the maximum value that the field reaches on the resonant surface.

Some experimental results made this picture more convincing, showing that minor changes of frequency may be relevant on the performance as they rapidly and completely change the maximum of the field.

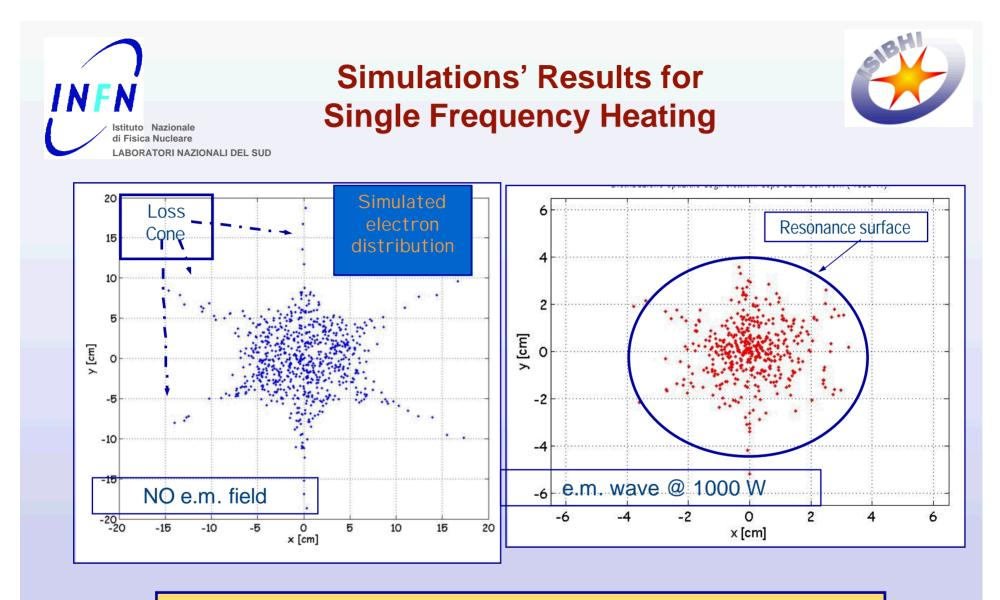




# Are we able to apply these results to existing ECRIS?

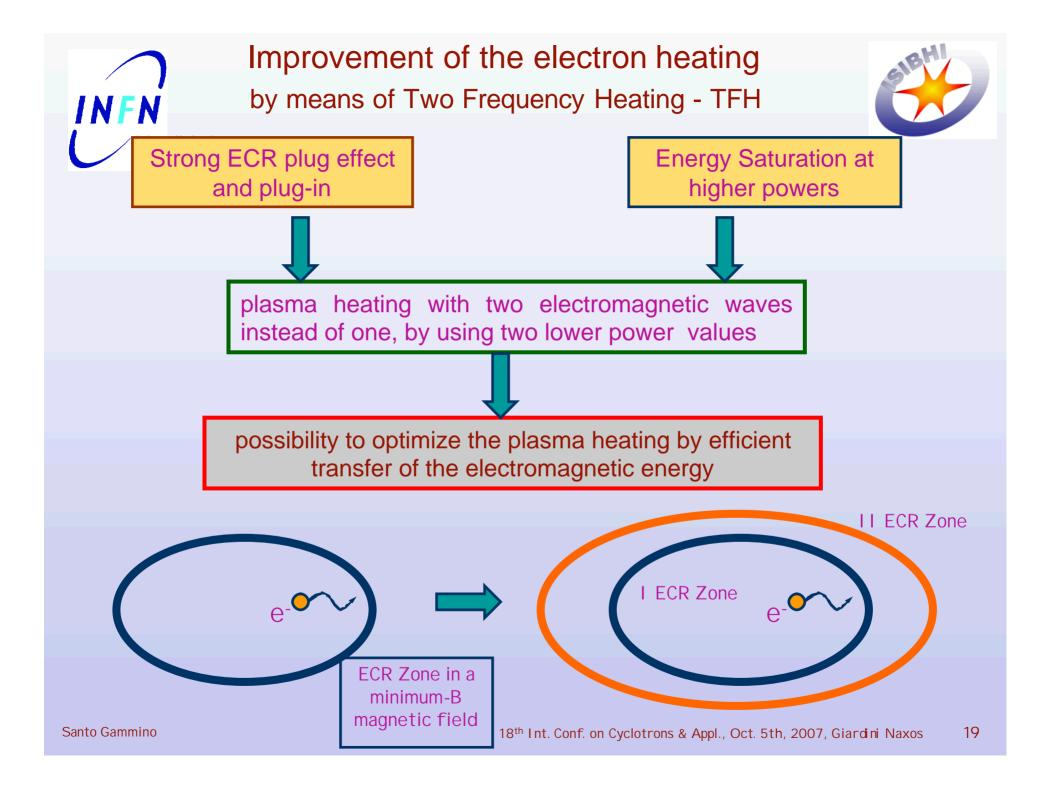


- Different sources use TWT generator and already operate the frequency tuning.
- 14 and 18 GHz Klystron generators may be also tuned within few tens of MHz.
- Gyrotrons cannot, but microwave launching and modes excitation in the plasma chamber may be optimized (latest point is still to be studied).
- Minor investment may take to relevant performance increase (multi-frequency heating is still not fully exploited).



The e.m. field allows to confine up to

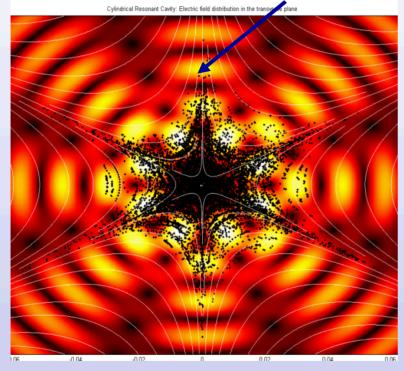
60% of electrons that otherwise go away from the plasma.



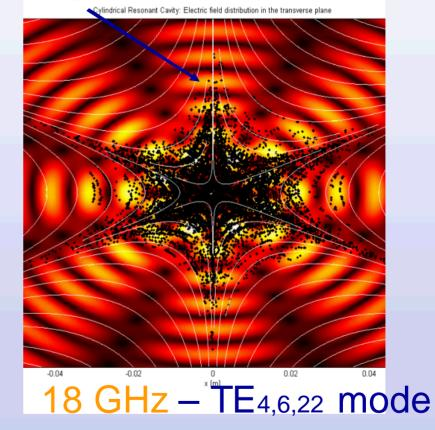
# ECR Heating dependence on the electromagnetic field shape



The electron heating occurs only in the resonance region



#### 14 GHz – TE4,4,23 mode

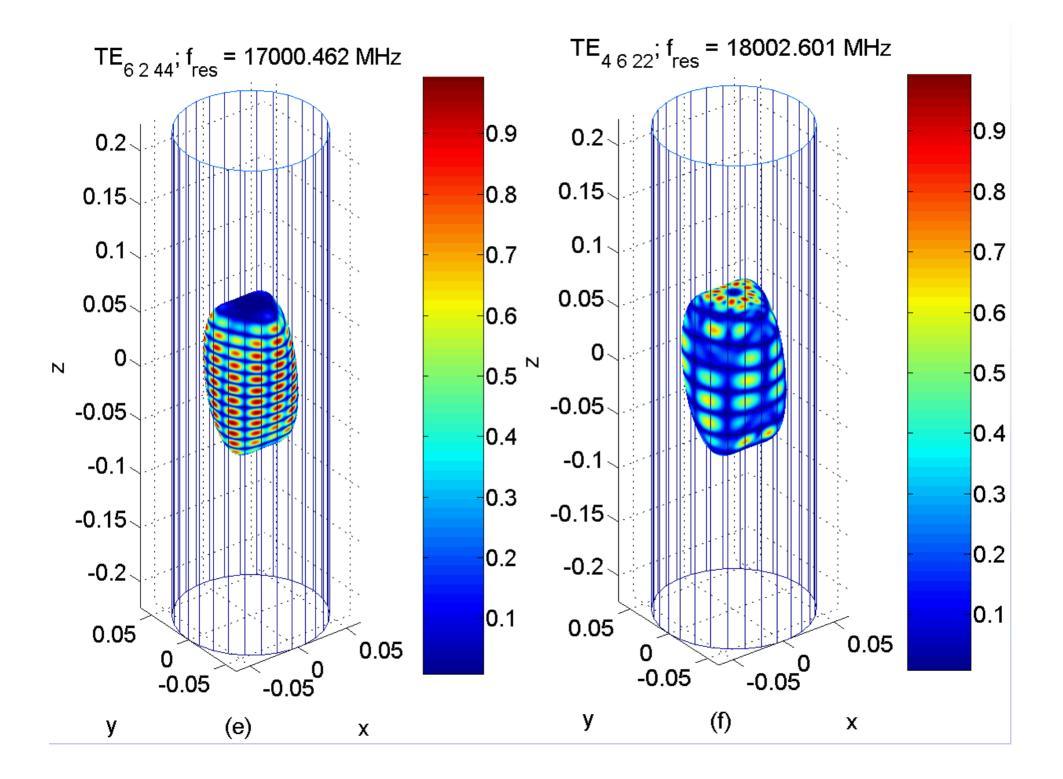


For TE4,4,23 the electric field is five times higher than TE4,6,22 at the resonance

INFN

Istituto Nazionale di Fisica Nucleare

ABORATORI NAZIONALI DEL SUD





# How to apply these results to 3<sup>rd</sup> generation ECRIS?



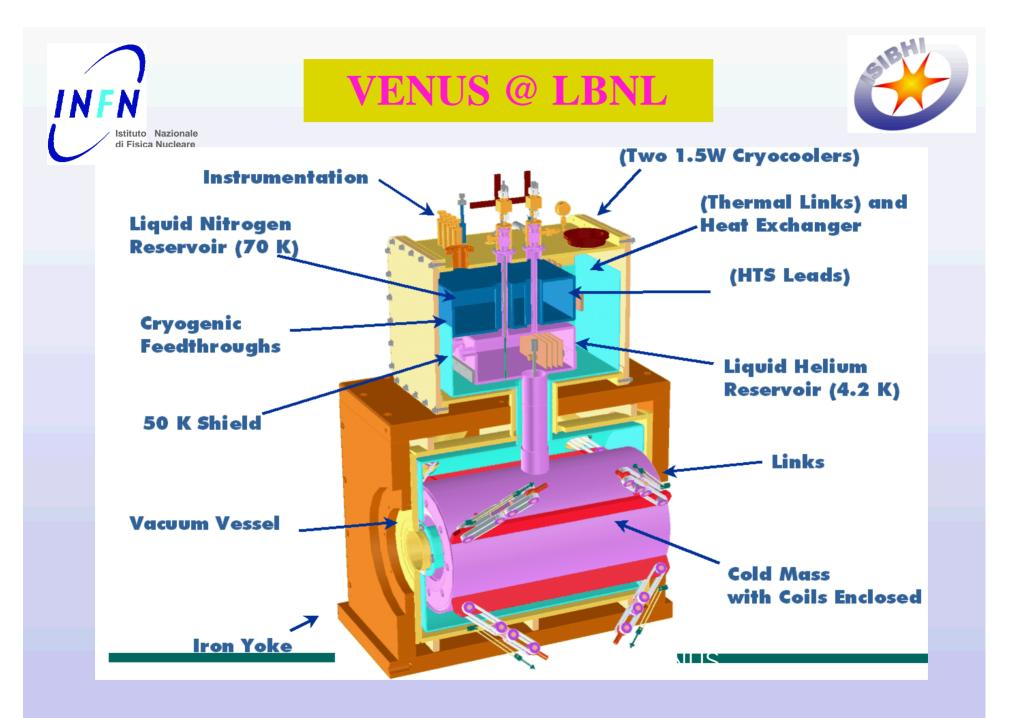
- Microwave launching and modes excitation in the plasma chamber may be optimized.
- The magnetic field parameters are to be adapted to the microwave field distribution.
- For TFH a TWT generator should be used in order to operate the frequency tuning.
- Broadband high frequency generator should be built (above 28 GHz), not necessarily above 10 kW.
- Further insights in the ECR plasma physics is mandatory to fully exploit 3<sup>rd</sup> generation ECRISs.

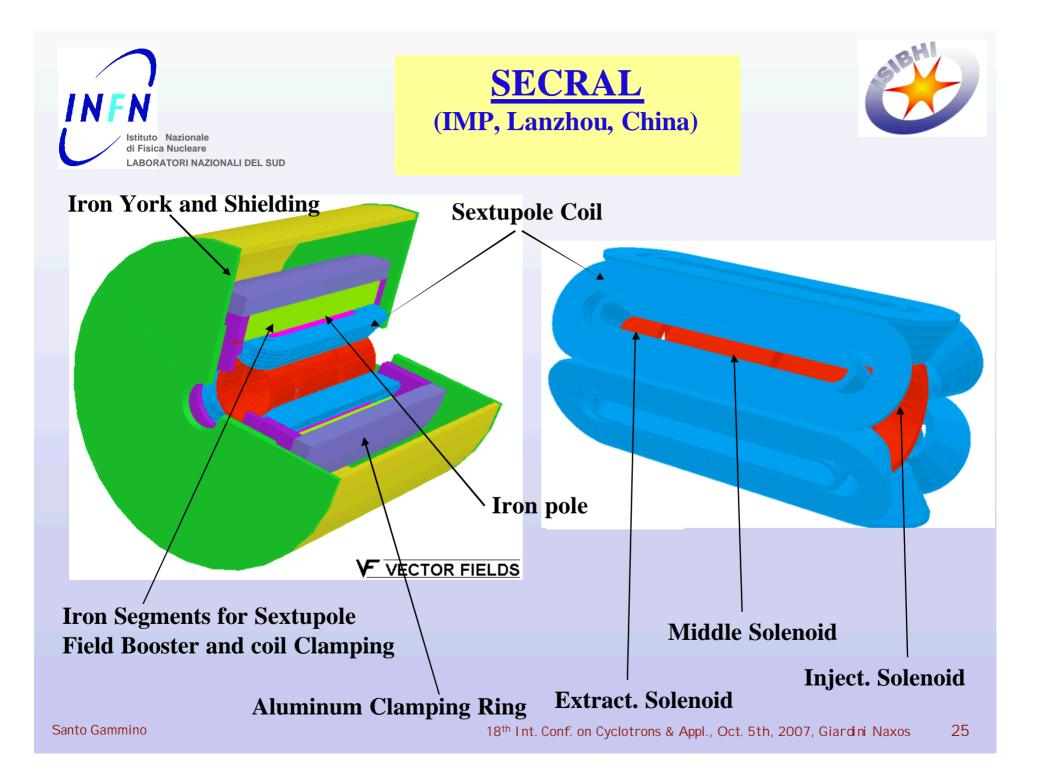




## II part

- State of the art of 3rd generation ECRIS
- The MS-ECRIS source

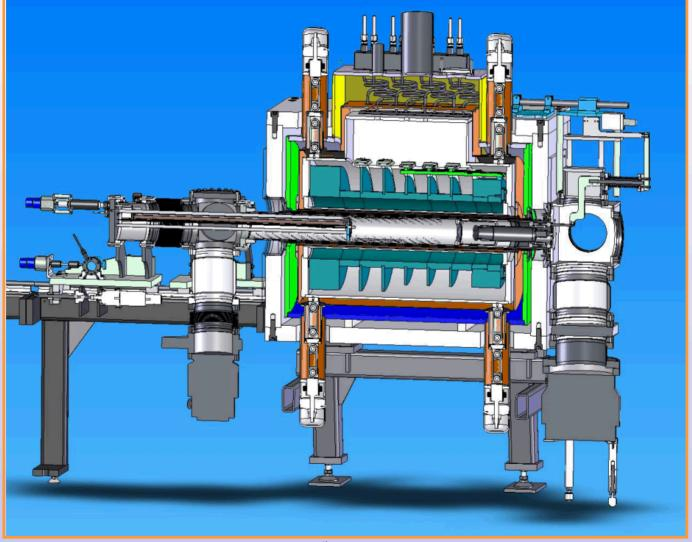






### SuSI @ NSCL Superconducting Source for lons

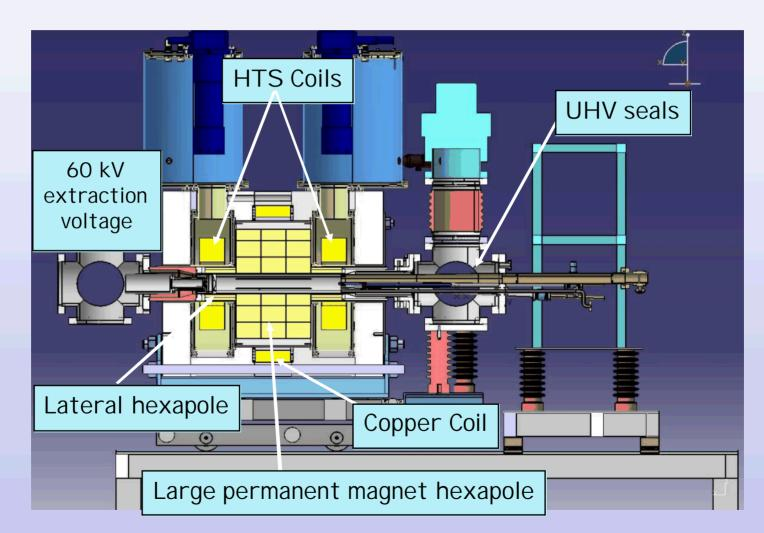


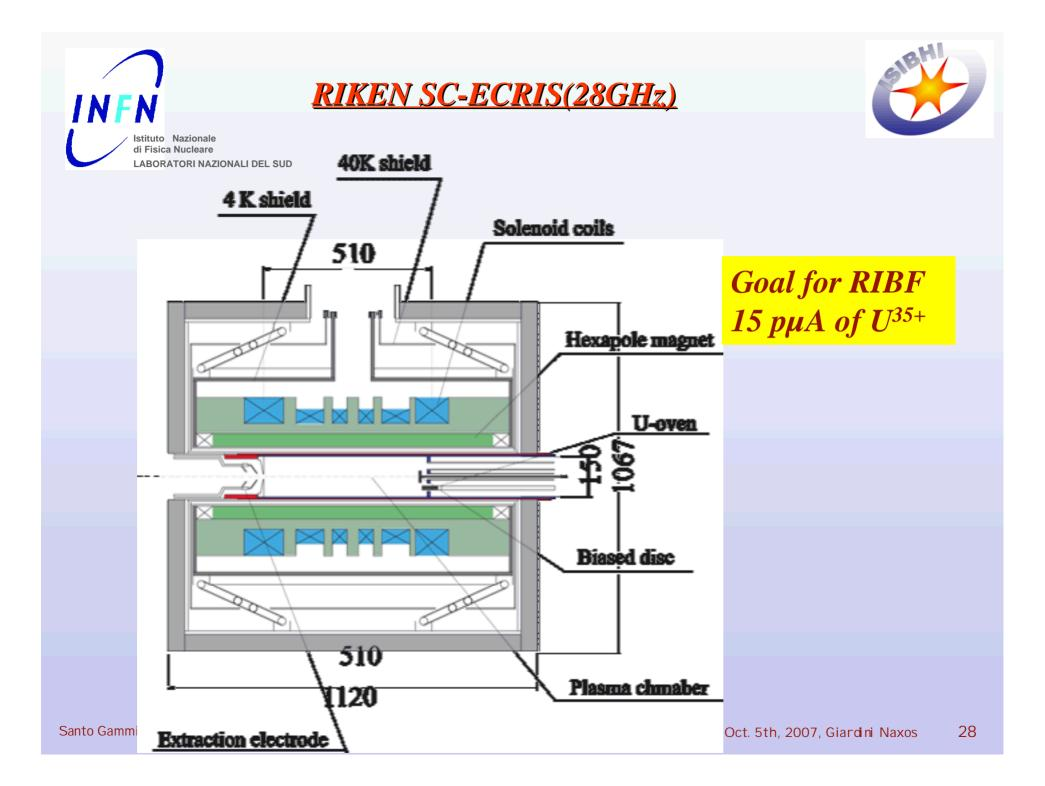




## A-PHOENIX a hybrid ECR Ion Source





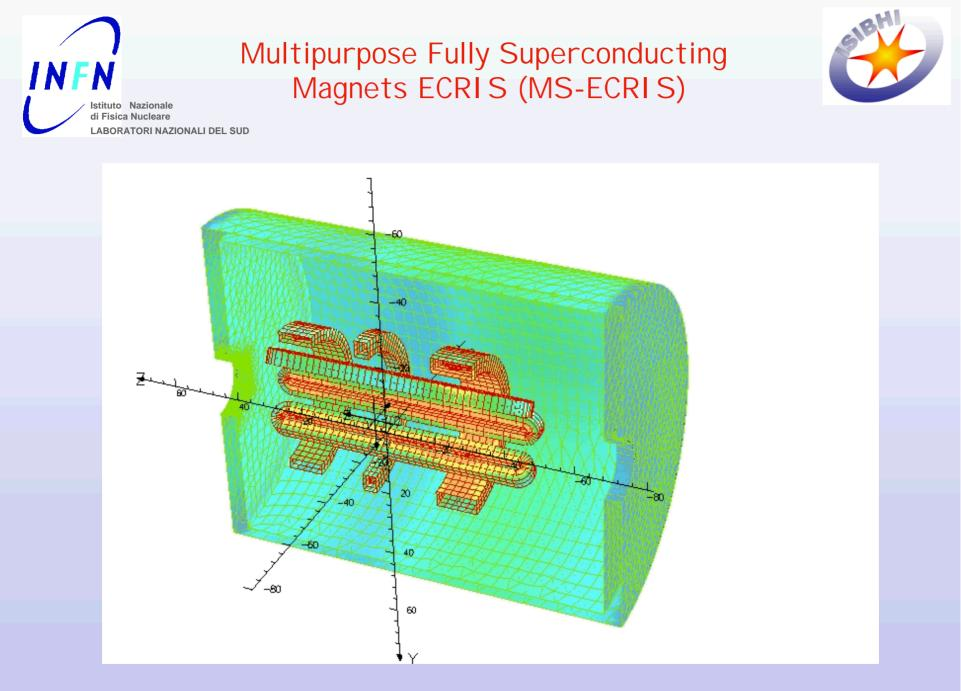






VENUS	SECRAL	A-PHOENIX	SuSI	MS-ECRIS	RIKEN

<b>B</b> <sub>radial</sub>	2.1 T	2 T	1.7-2.2 T	2.0 T	2.7 T	2 T
<b>B</b> <sub>axial</sub>	4.0 T	3.6 T	3 T	3.6 T	4.5 T	4 T
V <sub>ext</sub>	20 kV	20-30 kV	60 kV	60 kV	40-60 kV	
f <sub>chamber</sub>	150 mm	126 mm	70 mm	100 mm	180 mm	150 mm





## **ISIBHI** collaboration

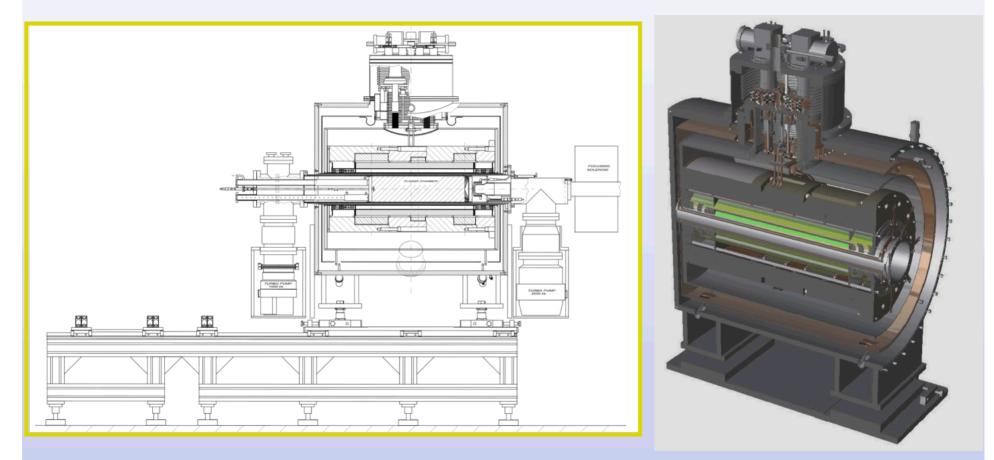


- EU has partially funded the MS-ECRIS construction through the FP7 EURONS/ISIBHI programme (FY 2005-2008).
- MS-ECRIS has been built in about two years with a contribution of 9 institutions.
- Its design has been based on the GyroSERSE project of INFN-LNS.
- It will upgrade GSI facilities, but it may be useful also for SPIRAL2, LHC, INFN-LNS (to revive Nuclear Physics, LBNL88"-like) and other accelerators facility.
- The commissioning was scheduled for the 1st half 2007.
- Non critical delay due to delayed delivery of some mechanical parts.
- Critical delay due to the delivery of magnets and cryostat.
- Gyrotron availability also delayed (not critical because of magnets' delay).



## **MS-ECRIS** assembly







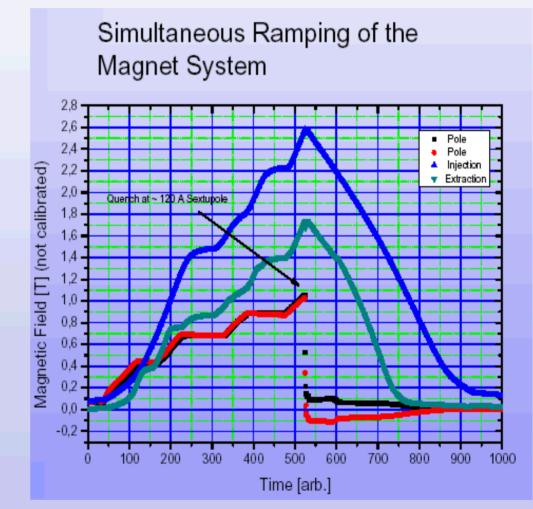
Santo Gammino



#### **Cold mass tests**



The tests of the cold mass were successful: hexapole field reached 78% of the nominal field after two quenches and full system quenched at about 40%.





## Additional safety and related delay



The analysis of the cold mass test results took to add additional safety keys to guarantee the magnetic system safety under non-typical conditions (e.g. injection solenoid energized, the other two not energized), in which case forces up to 30 tons are generated.

This problem and short circuits one added up a total delay of the project of 8 months.

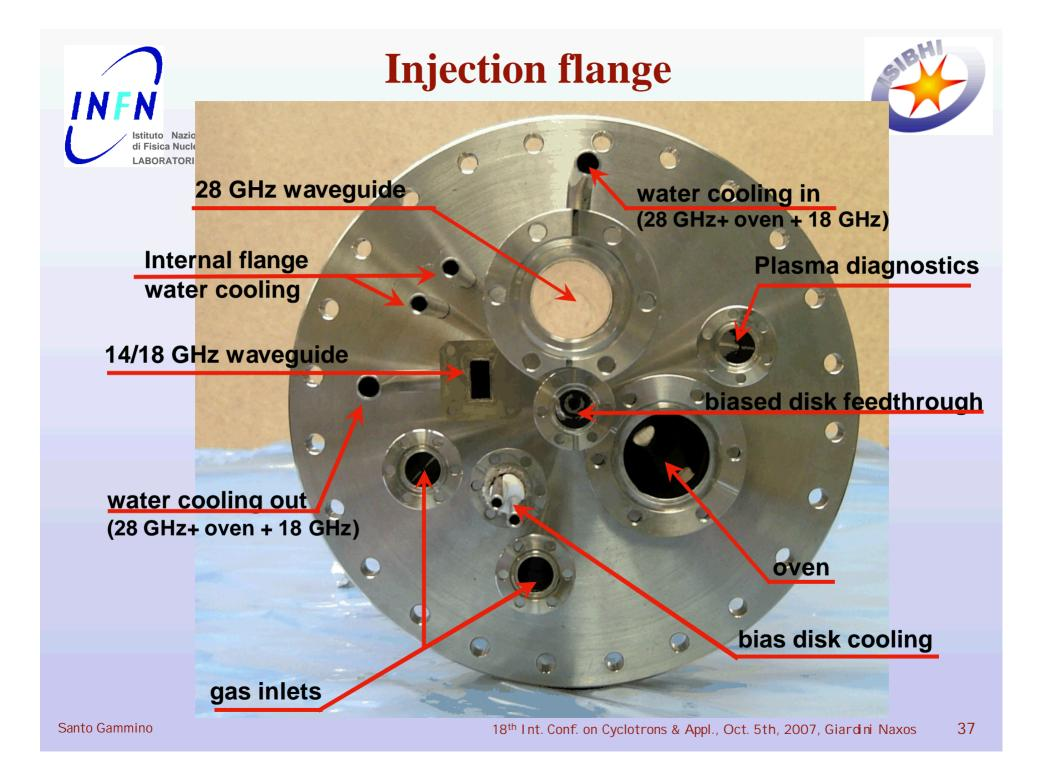
- •Factory tests are scheduled for mid-October
- •Final tests at GSI will come one month later.
- •All the other components ready to be assembled



## Plasma chamber and injection plug






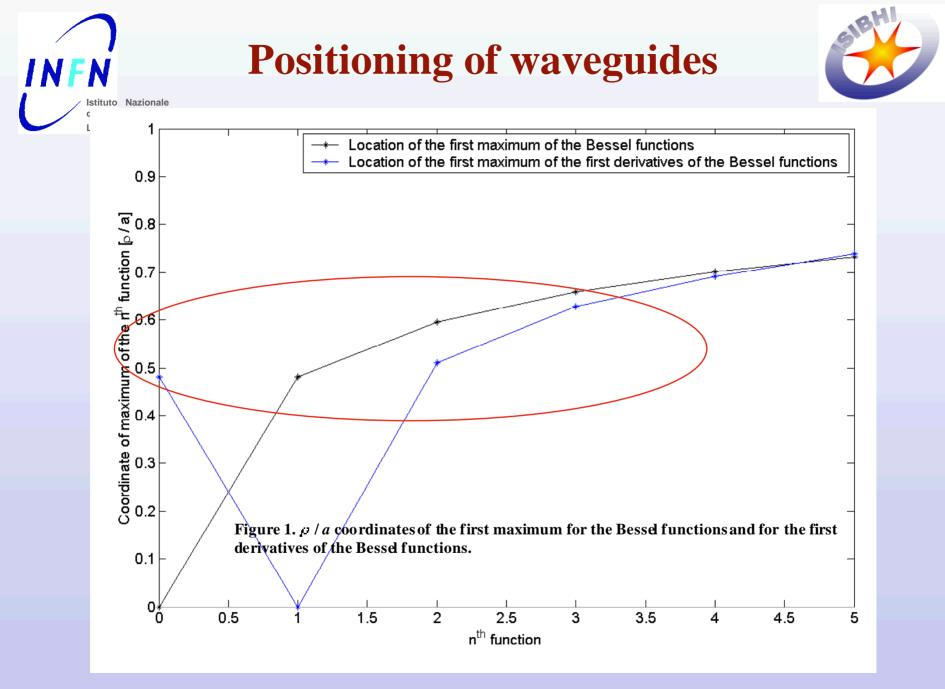




#### **Injection flange**








Santo Gammino



## Plasma chamber and extraction vacuum chamber

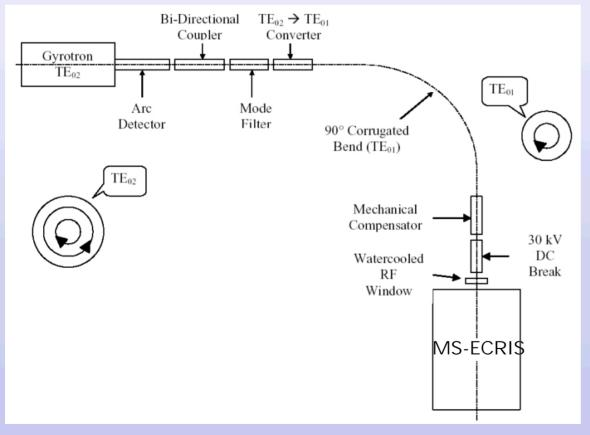




#### 28 GHz Gyrotron



The 28 GHz-10 kW gyrotron tube used for the tests with SERSE in 2000 have been updated with a new HV power supply and control system.



The tube has been recently tested at the CPI factory and the whole generator was tested at 11 kW in France in August. I t will be moved at GSI this month.

INFN



Santo Gammino



## Perspectives



- Assembly of the source will be completed in November.
- First tests will begin in Dec. '07 in cw mode, with gas.
- Optimization of beamline, optimum position of biased disk and of extraction electrode (+ tests of different materials and dimensions).
- Optimization of cw beams with different magnetic field profile, tests of scaling of B<sub>inj</sub>, B<sub>ext</sub>, B<sub>rad</sub>, B<sub>min</sub>.
- Plasma Diagnostics: X, RF, optical.
- Beam Diagnostics.







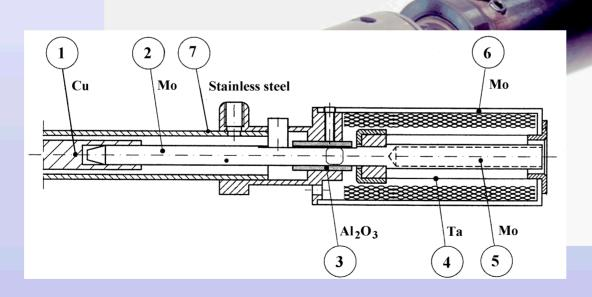
- •Emittance Measurements.
- Maximum power
- •Two Frequency Heating.
- •Metal ion beams in cw mode.
- •Ion beams from gas and metals in pulsed and afterglow mode.



# **Metal ion production**



- 1. Resistively heated foil oven
- 2. Inductively heated oven
- Above 2000ÚC
- Usability/reliability has to be improved





## 2009 and beyond

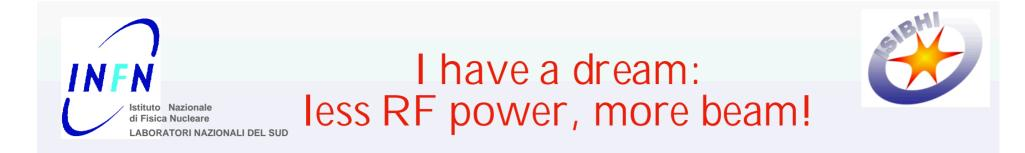


- Further tests with MS-ECRIS are under consideration (electron density increase, plasma diagnostics, etc.).
- The ISIBHI partners + ATOMKI + IKF-JWG + IAP are preparing an application for the 7th FP of EU (the Joint Research Activity COMPLECS)
- If the application will be successful, a completely new experimental and theoretical activity will be pursued with different sources, including MS-ECRIS as major tool, at least for a few months per year.





Q. - What are the perspective experiments
that may guide towards better
understanding of ECR plasma physics and
higher currents/charge states beams ?



•Qualitative explanations of ECR-Heating has been given by the study of the shape of the electromagnetic field generated in the plasma chamber by the injection of microwaves.

•We're able to explain many experimental results obtained so far, but qualitative description is not enough, a quantitative evaluation may permit precise prediction for future ECRIS.

•The minimization of the microwave power suggested by our simulations of TFH will improve ECRIS reliability and stability (lower power used for the same beam production decrease the technological criticalities).



#### **MS-ECRIS'** future



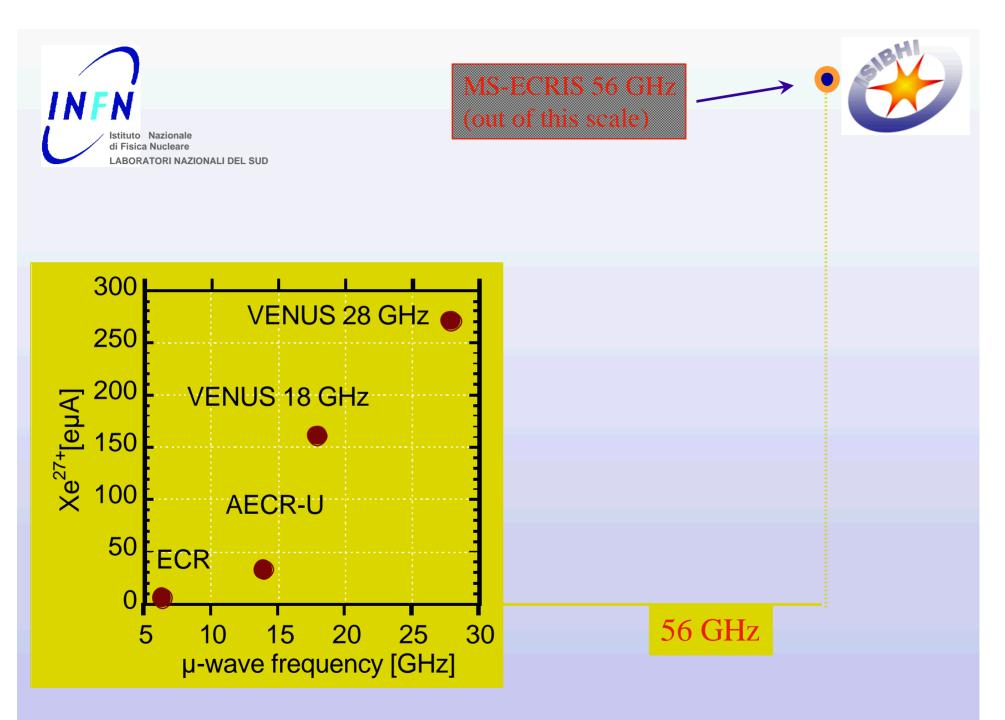
§ Not only operation at f > 35 GHz.

§ Extensive use of diagnostics for the understanding of the processes that occur in the plasma in order to maximize the amount of 'useful' electrons for ionization (warm population) and to minimize the amount of unwanted' electrons (hot population).

§Increase of the plasma density (overdense plasma, OXB transition).

§Study and optimization of beam formation in presence of space charge forces, in connection with beam emittance measurements and beam transport study.

§Design, construction and coupling with MS-ECRIS of a broadband generator at a frequency above 35 GHz (GyroTWT?)



Santo Gammino



#### Last consideration:



For any kind of ion species, ECRIS have increased the current with a rate close to one order of magnitude per decade



#### Last question:



# I wonder if we can maintain this trend for many decades....

### The answer will be given at 28<sup>th</sup> ICCA !!!