SPIN RESPONSE FUNCTION FOR SPIN TRANSPARENCY MODE OF RHIC *

A. M. Kondratenko, M. A. Kondratenko, STL "Zaryad", Novosibirsk, Russia Yu. N. Filatov, MIPT, Dolgoprudniy, Moscow Region Ya. S. Derbenev, F. Lin, V. S. Morozov, Y. Zhang, Jefferson Lab, Newport News, VA, USA P. Adams, H. Huang, F. Meot, V. Ptitsyn, W. Schmidke, BNL, Upton, NY, USA H. Huang, Old Dominion University, Norfolk, VA, USA

Abstract

In the Spin Transparency (ST) mode of RHIC, the axes of its Siberian snakes are parallel. The spin tune in the ST mode is zero and the spin motion becomes degenerate: any spin direction repeats every particle turn. In contrast, the lattice of a conventional collider determines a unique stable periodic spin direction, so that the collider operates in the Preferred Spin (PS) mode. Contributions of perturbing magnetic fields to the spin resonance strengths in the PS mode are usually calculated using the spin response function. However, in that form, it is not applicable in the ST mode. This paper presents a response function formalism expanded for the ST mode of operation of conventional colliders with two identical Siberian snakes in the highly-relativistic limit. We present calculations of the spin response function for RHIC in the ST mode.

INTRODUCTION

An experimental test of a new polarization control mode, the Spin Transparency (ST) mode, is planned in RHIC [1]. RHIC is a collider with two helical Syberian snakes. Its spin tune is determined by the angle φ between the snake axes and the stable polarization is vertical in the collider's arcs:

$$v = \varphi/\pi, \qquad \vec{n}_{arc} = \pm \vec{e}_v.$$

Thus, the spin tune equals one half (RHIC's regular PS mode of operation) if the angle between the snake axes is $\pi/2$. To convert RHIC to the ST mode, when the spin tune is zero, the angle between the snake axes must be set to zero, i.e. the snakes must be identical. From the spin dynamics point of view, RHIC then becomes equivalent to a figure-8 collider [2]. While geometrically obviously still different, the two kinds of rings have identical topologies of the spin motion. The two snakes located opposite to each other in a circular ring divide the ring into two 180° arcs. Due to the action of the snakes, the spin sees opposite fields in the two arcs in exactly the same way as it happens in a figure-8 ring. JINR (Dubna, Russia) develops the NICA collider project with two solenoidal snakes set in the ST mode [3].

The ST mode of a ring removes the integral effect of the whole ring lattice on the spin. In an ideal case, any spin direction on the closed design orbit of a spin transparent ring

is periodic. In a realistic case, the spin dynamics is governed by lattice imperfections such as dipole roll and quadrupole misalignments. The spin effect of such imperfections is typically small. However, it breaks the degeneracy of a perfectly spin transparent ring. To regain control of the spin motion, one must introduce relatively weak magnetic elements into the ring whose spin effect is still relatively small but is much greater than the spin effect of the imperfections. To determine the required magnetic field integrals of the spin control elements, one must be able to accurately estimate the expected effect of imperfections, which can be characterized by an average spin field, or a zero-integer spin resonance strength (an absolute value of the average spin field).

The resonance strength can be most conveniently calculated using a periodic spin response function [4, 5]. The response function is a spin Green's function describing the effect of a δ -function-like magnetic field perturbation on the spin at a certain location in the ring. It takes into account the spin effect of the whole ring in response to a local field perturbation. The response function describes the spin effect in the linear approximation and can be calculated using the ring's linear optics. The total effect of the ring imperfections in terms of the spin resonance strength can be obtained by integrating the spin effects of all imperfections around the ring using the response function. This can be done in a statistical sense [6]. A generalized spin response function has earlier been derived for a ring with a preferred spin orientation [7]. However, that formalism has been developed under the assumption of a non-resonant case with an existing unique stable spin direction and is not directly applicable to a resonant case without a preferred spin direction such as the ST mode. In this paper, we present spin response formalism for RHIC with two identical Siberian snakes at opposite locations.

ST MODE SPIN REFERENCE FRAME

We introduce a system of spin unit vectors \vec{e}_i^s to describe the spin motion. The spin reference frame is periodic in the lab frame and threfore in the accelerator frame because any spin direction in the ST mode repeats itself every particle turn. The choice of the spin unit vectors is arbitrary: for example, it is convenient to align them with the accelerator unit vectors $\{\vec{e}_x, \vec{e}_y, \vec{e}_z\}$ at the observation point. The spin unit vectors \vec{e}_i^s are then oriented in the detector along the radial, vertical, and longitudinal directions, respectively. In the spin reference frame, changes in the spin components

the final version is published with

This is a preprint

^{*} Work supported in part by the U.S. Department of Energy, Office of Science, Office of Nuclear Physics under Contract No. DE-AC05-06OR23177 and by Brookhaven Science Associates, LLC under Contract No. DE-AC02-98CH10886 with the U.S. Department of Energy.

can only be caused by perturbing fields arising either due ਬੁੰ to deviation of the particle motion from the design orbit (associated with the beam emittances) or due to construction and alignment errors of the ring's magnetic elements.

Spin unit vectors are defined in RHIC with its two Siberian snakes in the following way. Vector $\vec{e}_2^s = \zeta \vec{e}_v$ is vertical in $\frac{9}{4}$ the arcs and changes sign $\zeta = \pm 1$ when passing through a snake from one arc into the other. The two other basis $\frac{\omega}{\Xi}$ vectors \vec{e}_1^s and \vec{e}_3^s lie in the ring's plane making many turns in the arcs

$$\vec{e}_1^s + i\vec{e}_3^s = e^{i\alpha(1-\zeta)}e^{i\Psi}(\vec{e}_x + i\zeta\vec{e}_z),$$

where $\Psi = \gamma G \int_0^z K_y \zeta dz$ is the spin phase, which is a periodic function of the ring $\Psi(z) = \Psi(z + L)$, L is the orbit length, and α is the angle the snake axes \vec{m} make in the ring's plane with the radial direction $(m_x + im_z = e^{i\alpha})$.

RESPONSE FUNCTIONS IN ST MODE

In the general case, effect of periodic perturbing fields $\Delta B_x, \Delta B_y$, and ΔB_z on the spin is described in the ST mode $\Delta B_x, \Delta B_y$, and ΔB_z on the spin is described in the S1 mode by three vector response functions, radial \vec{F}_x , vertical \vec{F}_y , To by three vector response functions, radial F_x , vertical F_y , F_y and longitudinal F_z , which are determined by the ring's lattice [8]: $\vec{\omega} = \frac{1}{2\pi} \int_0^L \left[\frac{\Delta B_x}{B\rho} \vec{F}_x + \frac{\Delta B_y}{B\rho} \vec{F}_y + \frac{\Delta B_z}{B\rho} \vec{F}_z \right] dz,$ where $B\rho$ is the magnetic rigidity. In the spin reference in frame, the spin motion represents rotation about the average

$$\vec{\omega} = \frac{1}{2\pi} \int_0^L \left[\frac{\Delta B_x}{B\rho} \vec{F}_x + \frac{\Delta B_y}{B\rho} \vec{F}_y + \frac{\Delta B_z}{B\rho} \vec{F}_z \right] \, dz \,,$$

spin field $\vec{\omega}$, whose magnitude is equal to the zero-integer spin resonance strength (ST-resonance strength): $\omega = |\vec{\omega}|$.

Let us consider the response functions of RHIC in the relativistic limit $\gamma G \gg 1$, which is valid for protons starting from the injection energy. The longitudinal response function components are determined only by the longitudinal components of the spin unit vectors $F_{zi} = (1 + G)\vec{e}_z\vec{e}_i^s$ and do not grow with energy. To the contrary, the transverse response functions change proportionally to energy thus making the spin effect of transverse perturbing magnetic প্র fields dominant at high energies.

RHIC has no design transverse coupling. Out analysis shows that only two radial response function components F_{x1} and F_{x3} are non-zero at high energies. Thus, the main spin effect in the ST mode in RHIC comes from radial perturbing

The radial response function is given by

$$F = F_{x1} + iF_{x3} = \frac{\gamma G}{2i} \left[f_y^* \int_{-\infty}^z f_y' \left(e^{i\alpha(1-\zeta)} \frac{d}{dz} e^{i\Psi} \right) dz \right] - f_y \int_{-\infty}^z f_y^{*'} \left(e^{i\alpha(1-\zeta)} \frac{d}{dz} e^{i\Psi} \right) dz \right],$$

where f_x is the vertical Floquet function, which is expresse

where f_{v} is the vertical Floquet function, which is expressed in terms of the vertical Twiss β function as

$$f_y = \sqrt{\beta_y} \exp\left(i \int_0^z \frac{dz}{\beta_y}\right).$$

WEPGW124

Using the periodic property of the Floquet function $f_{y}(z+L) = e^{2\pi i \nu_{y}} f_{y}(z)$, where ν_{y} is the vertical betatron tune, integrals of the form

$$\int_{-\infty}^{z} f_{y}' \Phi(z) dz, \qquad \int_{-\infty}^{z} f_{y}^{*'} \Phi(z) dz,$$

with a periodic function $\Phi(z) = \Phi(z + L)$ can be reduced to integration over one turn

$$\begin{split} \int_{-\infty}^{z} f_y' \Phi(z) \, dz &= \frac{\int_{0}^{L} f_y' \Phi(z) \, dz}{e^{2\pi i \nu_y} - 1} + \int_{0}^{z} f_y' \Phi(z) \, dz, \\ \int_{-\infty}^{z} f_y^{*\prime} \Phi(z) \, dz &= \frac{\int_{0}^{L} f_y^{*\prime} \Phi(z) \, dz}{e^{-2\pi i \nu_y} - 1} + \int_{0}^{z} f_y^{*\prime} \Phi(z) \, dz. \end{split}$$

We used RHIC's injection optics shown in Fig. 1 in the above equations to obtain RHIC's response function in the ST mode. The absolute value of the response function is plotted in Fig. 2 for RHIC's injection at $\gamma G = 45.5$.

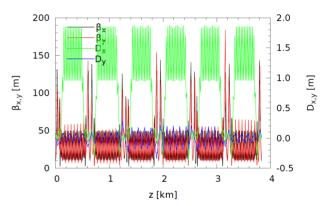


Figure 1: RHIC's injection optics.

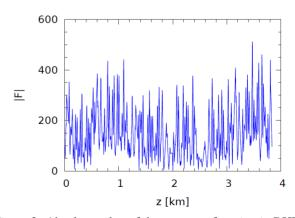


Figure 2: Absolute value of the response function in RHIC at $\gamma G = 45.5$.

ST-RESONANCE STRENGTH

We used the statistical model to evaluate the absolute value of the coherent part of the ST-resonance strength $|\omega_{coh}|$ for RHIC's injection lattice. This is the dominant component of the resonance strength. It assumes independent random

MC1: Circular and Linear Colliders

attribution to the author(s), title of the work, publisher, and DOI

Any distribution of this

— the final version is published with IOP

This is a preprint

errors and treats them in a statistical sense. It predicts a resonance strength of

$$|\omega_{\mathrm{coh}}| = \sqrt{\frac{1}{4\pi^2 (B\rho)^2} \sum_{\mathrm{elements}} \overline{\Delta B_x^2} |F|^2 L_x^2},$$

where $(\overline{\Delta B_r^2})^{1/2}$ is the rms error of the radial magnetic field in an element, and L_r is the element's length. Radial error magnetic fields arise in a ring due to dipole roll

$$\overline{\Delta B_x^2}L_x^2=\theta^2\overline{\Delta\varphi^2}(B\rho)^2$$

and vertical quadrupole misalignments

$$\overline{\Delta B_x^2}L_x^2=(k_1L_x)^2\overline{\Delta y^2}(B\rho)^2,$$

where θ is the dipole bending angle, $(\overline{\Delta \varphi^2})^{1/2}$ is the dipole's rms roll angle, k_1L_x is the integrated normalized quadrupole gradient, and $(\overline{\Delta y^2})^{1/2}$ is the rms vertical quadrupole misalignment. We chose $\overline{\Delta \varphi^2}$ and $\overline{\Delta y^2}$ that equally contribute to the rms vertical closed orbit excursion and together give an rms closed orbit excursion of 200 µm measured in RHIC. Figure 3 shows the most probable vertical orbit excursion given by

$$\sigma_{y} = \sqrt{\frac{\beta_{y}(z)}{8\sin^{2}(\pi\nu_{y})}} \sum_{\text{elements}} \frac{\overline{\Delta B_{x}^{2}} L_{x}^{2}}{(B\rho)^{2}} \beta_{y}(z_{j}),$$

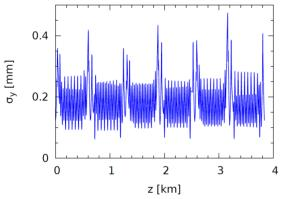


Figure 3: RHIC's most probable vertical orbit excursion around the ring with an rms value of 200 µm.

We used the obtained values of $\overline{\Delta \varphi^2}$ and $\overline{\Delta y^2}$ to calculate the spin resonance strength $|\omega_{\rm coh}|$ as a function of energy. The result is shown in Fig. 4. Figure 4 indicates that, up to 100 GeV, the resonance strength does not significantly exceed a value of 0.01. This means that the spin control system should provide a spin tune value much greater than that.

CONCLUSION

Our earlier estimates were based on a spin tune of 0.05 [1], which can be easily set in RHIC using the existing Siberian

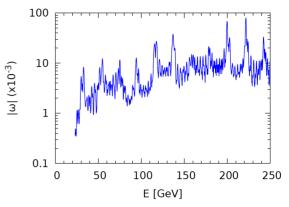


Figure 4: Coherent part of the ST-resonance strength in RHIC as a function of energy.

snakes and spin rotators. The calculation in Fig. 4 confirms that a spin tune of 0.05 is sufficient for complete control of the proton polarization at least up to 100 GeV. Above 100 GeV, aside for a few interference peaks, the resonance strength stays at the level of about 0.01. The coherent part of the resonance strength does not cause depolarization. Therefore, it may still be possible to go to higher energies and control the polarization between the interference peaks with a small spin tune. This possibility requires further study.

REFERENCES

- [1] V. S. Morozov et al., "Experimental Verification of Spin Transparency Mode in RHIC", presented at the 10th Int. Particle Accelerator Conf. (IPAC'19), Melbourne, Australia, May 2019, paper MOPRB094, this conference.
- [2] V. S. Morozov et al., "Baseline Scheme for Polarization Preservation and Control in the MEIC Ion Complex", in Proc. 6th Int. Particle Accelerator Conf. (IPAC'15), Richmond, VA, USA, May 2015, pp. 2301-2303. doi:10.18429/ JACoW-IPAC2015-TUPWI029
- [3] Yu.N. Filatov et al., "Spin transparency mode in the NICA collider", EPJ Web Conf., vol. 204, p. 10014, 2019. doi:10. 1051/epjconf/201920410014
- [4] A. M. Kondratenko, "Polarized beams", Ph.D. thesis, (Budker) Institute of Nuclear Physics, Siberian Br. USSR Academy of Sciences, Novosibirsk, 1982 (in Russian)
- [5] A. M. Kondratenko et al., "Ion Polarization Scheme for MEIC 2016. arXiv:1604.05632[physics.acc-ph]
- [6] V. S. Morozov et al., "Acceleration of Polarized Protons and Deuterons in the Ion Collider Ring of JLEIC", in Proc. 8th Int. Particle Accelerator Conf. (IPAC'17), Copenhagen, Denmark, May 2017, pp. 3014-3017. doi:10.18429/ JACoW-IPAC2017-WEPIK038
- [7] V. I. Ptitsin, Yu. M. Shatunov, and S. R. Mane, "Spin response formalism in circular accelerators", Nucl. Instr. Meth. A, vol. 608, no. 2, pp. 225-233, 2009. doi:10.1016/j.nima.2009. 06.066
- [8] Yu.N. Filatov et al., "Spin Transparency Method for Spin Control of Hadron Beam in Synchrotrons", to be published.