# QUALITY ASSURANCE FOR CSNS OPERATION

L. Wang<sup>†</sup>, Y.L. Zhang, P. Chu, X. Wu, F.Q. Guo, Y.C. He, P. Zhu, M.T. Kang, D.P. Jin,

Institute of High Energy Physics, Chinese Academy of Sciences, Beijing, China

#### Abstract

Because CSNS (China Spallation Neutron Source) is now in early operation, the focus has been shifted from beam commissioning to reliable operation, therefore, a suite of QA (Quality Assurance) tools is under development. These tools include operation summary system, issue tracking system and alarm information system. This paper presents the design of the QA tools in CSNS and the status of their development.

#### **INTRODUCTION**

Currently, operation summary system, issue tracking system and alarm information system have been developed as Web-based QA tools for CSNS operation. All of them are developed based on Java EE [1] backend programming language, PrimeFaces [2] web user interface and MySQL relational database technologies. Operation summary system records operation schedule and breakdown information, it also provides statistical data for reports. Issue tracking system records and tracks issues during machine operation and maintenance. Alarm information system provides alarm history information.

#### **OPERATION SUMMARY SYSTEM**

Operation summary system accepts users' input of operation schedule and breakdown information, thus daily summary and statistical report information can be generated accordingly. The system architecture is shown in Fig. 1.



Figure 1: Architecture of operation summary system.

#### System Design

The system design of operation summary system is as follows:

- During machine operation, users should input each type of machine time, which is preparation, beam operation, machine study, scheduled downtime, break-down or other.
- The system can automatically calculate daily summary information, which includes total time of each type of machine time for each day.
- The system can generate report for overall machine time and breakdown.
- The system provides keyword search function.
- The system provides web pages as user interface.

† wanglin@ihep.ac.cn

### Access Control

The system uses LDAP (Lightweight Directory Access Protocol) for user authentication, and user permissions are divided into anonymous user, normal user, operator-incharge and administrator. The access control strategy is as follows:

- Anonymous users can only read machine time, breakdown and daily summary information.
- Besides the anonymous user permission, normal users can also generate report data.
- In addition to the normal user permission, operatorsin-charge can also create, delete and modify machine time and breakdown entries.
- On top of all operators-in-charge permission, administrators can also change the system configurations.

#### Machine Time Input and Query

The machine time main page is shown in Fig. 2, it provides input entry, entered data and filter options. Data input dialog is shown in Fig. 3, input fields include type of operation schedule, start time, end time and description. The filter function supports type of machine time, description, data entry person and data entry time. In data display area, modify and delete links as well as modified history and detailed information links are provided. Detailed information is shown in Fig. 4.



Figure 3: Machine time input dialog.

机时描述

い时详細信息	-	×
机时	机器研究	
开始时间	2019-04-08 08:00	
结束时间	2019-04-08 13:15	
持续时间(小时)	5.25	
记录人员	黄明阳	
记录时间	2019-04-08 17:04	
机时描述	50kW模式调节,准备新一轮的重新供求。	

Figure 4: Machine time detailed information.

author(s), title of the work, publisher, and DOI

to the

maintain attribution

must 1

work

his

of

bution

distri

Any

2019).

Content from this work may be used under the terms of the CC BY 3.0 licence (@

MC6: Beam Instrumentation, Controls, Feedback and Operational Aspects

**WEPGW043** 

IOQ

Breakdown Input and Query The breakdown main page is shown in Fig. 5, it provides input entry, entered data and filter options. Input dialog is shown in Fig. 6, where input fields include type of machine time supports type of mascription and so on. The filter function supports type of madi chine time, system, subsystem, description, data entry perof son and data entry time. In data display area, "create as itle template", "modify and delete links" as well as "modification history" and "detailed information links" are provided. or(s). Detailed information is shown in Fig. 7

	官信息杀统	器机时故障	加速				S
					e • • • • • • • • • • • • • • • • • • •	- all:1 - ol:22	
1 31 (f(10))) • 233 • 43	19 <b>N</b>	<ul> <li>M. A2360</li> </ul>	全部				\$100
	(a) ( ) ) (ar	#Sions	(1 of 5)				
5 ** ** 25 * 7%48	子秉统	莱烧	41.85	AN DECEMBER	45年31日	THOM	10
关键字检索	关键字检索	全部 • 	25 .	B\$)			
DTL1連調程功年課 結構結構, DTL1, 2周結開設 P Extraction bickerOSFUZ調整20 P	DTL1連調館功率源 Extraction	道达和100.54% 电源	61.9. (6.9.	3.7	2019-04-21 16:39 <sup>47</sup> 2019-04-21 11:09 <sup>47</sup>	04-21 12:57 04-21 11:06	
		HE SH	et.R.	0.02	2019-04-21 05:12 *	04-21 05:11	
Extraction kickert@254i0 P	Extraction	422	45R	0.03	2019-04-21 04:10	04-21 04:08	•
RCS R3M801HBB255h P		相扶	सम सम	0.47	2019-04-20 17:41	04.20 17:13	•
東提 R30LM11東級部 P     東提 R38LM11東級部 P		AC NC	हरक हरक	0.02	2019-04-20 15:54 #	04:20 15:53 04:20 15:43	
原語 ROBLM11第308回 P	東設	цs	et.tt	0.27	2019-04-20 15:43 4	04-20 15:27	
東調 R38LM11東回部 P		ИS	668	0.03	2019-04-20 15:16	04:20 15:14 •	
第世		其它 电源	61.0. 61.0.	1.73	2019-04-20 14:37 4 2019-04-20 12:43 4	04-20 12:53 P	6 6
READAN ALCOUNT OR 2010 P		HE	etek	0.02	2019-04-20 12:43 * 2019-04-20 10:32 *	04-20 12:42	•
图体01.1 01.1进制银行大切较强制动作 P	腔体DTL1	DTL.	(R.R.	0.6	2019-04-20 05 15 4	04:20 04:39	
	系统* 请选择 吉束时间 *			* 请选择 回束流时间		选择 *	抽
vn input dialog.	wn inj		封频系统	re 6: 供東 直线射	<b>詳細信息</b> t 5	机时系统	故障
	wn in	率源 2:57		re 6: 供東 直线身 DTL1; 撬棒 2019-	Figu	机时 系统 子系 设备 开始	
	wn in	率源 2:57 2:57	付颜系统 速调管功 04-21 12	re 6: 供東 直线身 DTL1; 撮棒 2019- 2019- 2019-	Figu	机时 系统 子系 设备 开始 影响 结束	
	wn in	率源 2:57 2:57	封颜系统 速调管艾 04-21 12 04-21 12	re 6: 供東 直线身 DTL15 操棒 2019- 2019- 3.7	Figu	机时 系统 子系 设备 开始 影响 结束 持续	1.1.1.4
	wn in	率源 2:57 2:57	封颜系统 速调管艾 04-21 12 04-21 12	re 6: 供東 直线身 DTL1; 撮棒 2019- 2019- 2019-	Figu	机时 系统 子系 设备 开始 影响 结束 持续	1.1.1.4
	wn in	)率源 2:57 2:57 3:39	封颜系统 速调管艾 04-21 12 04-21 12	re 6: 供東 直线劈 DTL1; 播棒 2019 2019 3.7 豪月	Figu	机时 系统 子系 设备 开始 影响 结束 持续 记录	LXP#:
	wn in	)率源 2:57 2:57 3:39	1频系统 速调管功 04-21 12 04-21 12 04-21 16	re 6: 供東 直线劈 DTL1; 播棒 2019 2019 3.7 豪月	Figu	机时 系统 子系 设备 开始 影响 结束 持续 记录 记录	
vn input dialog. *		)率源 2:57 2:57 3:39	时频系统 速调管功 04-21 12 04-21 12 04-21 18 04-21 18	re 6: 供東 直线第 DTL1; 遺権 2019- 2019- 3.7 哀月 2019- 否	Figu ##@da	机时 系统 子系 设备 开始 影响 结束 持续 记录 记录	

Figure 7: Breakdown detailed information.

#### Daily Summary

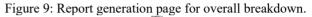
Daily summary page is show in Fig. 8, it displays total time for each type of machine time, which to pro-be beam operation, machine study, scheduled shutdown, b matically after each machine time or breakdown entry is E created, modified or deleted. It can also be adjusted manually by the administrator. In addition, beam efficiency is calculated as follows:

os			加速	题器机时故障	信息系统			2019-04-22	15:07:
●主页 /记录・ ■8	は+・ 0 智理・ 0 相助・							a admin	1(管理员
					255	• M #201810	<b>列</b> 终止日期	▶ 查询	. 40
				98 <b>1</b> 8					
			(1 of 2	12	· • 25 •				
0.0	准許 (小谷)	908 (0-95)	机器研究 (小野)	1940.20 (PBD	1000 (rep)	其它 (分钟)	供果效率	法新自治司	
2019-04-22	D	0	0	0	0	0	0.%	2019-04-22 09:00	1
2019-04-21	0	21.53	0	0	3.75	0	85.168 %	2019-04-21 18:14	1
2019-04-20	0	0	0	0	2.62	0	0 %	2019-04-21 05:15	1
2019-04-19	0	0	0	0	0.73	0	0 %	2019-04-20 05:19	1
2019-04-18	0	13.43	0	0	10.62	0	55.056 %	2019-04-19 08:25	1
2019-04-17	0	0	0	0	0.18	0	0 %	2019-04-18 07:28	1
2019-04-16	0	17.57	0	0	0.07	0	99.622 %	2019-04-17 08:48	1
2019-04-15	0	0	0	0	0	0	0 %	2019-04-15 09:00	1
2019-04-14	0	23.37	0	0	0.67	0	97,226 %	2019-04-15 14:41	1

### **Report** Generation

Report for operation schedule, overall breakdown and system-level breakdown of a user specified period can be generated, the report result can be shown as pie chart, bar chart and table respectively, and data in the table can be exported as Microsoft Excel files. The report generation page for overall breakdown is shown in Fig. 9 and the corresponding result page is shown in Fig. 10.





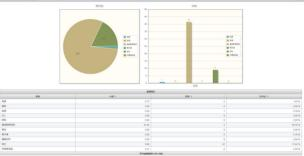


Figure 10: Report result page for overall breakdown.

#### System Management

User information can be created, modified and deleted in the page as shown in Fig. 11, it can also be generated automatically according to the LDAP server when a user login for the first time, but the user permissions like operator-in-charge and administrator must be configured by the system administrator.

<b>周白谷 0</b> (米和学校)第	11名 末期字位第	4076	电话	個相於	管理员
admin1	管理员1			*	1
admin2	管理员2			*	4
anyw	安宇文	anyw@hop.ac.cn		1	
cheng	终建良	chenji@hep.ac.cn		4	
heyongcheng	何永成	heyongcheng@ihep.ac.cn			*
huangis	與良生	huangis@hep.ac.cn		4	
huangmy	间即归	huangmy@hep.ac.cn		4	
limt	李明涛	Imt@hop.ac.cn		4	
liuhy	BIXIE	liuhy@ihep.ac.cn		4	
lyong	字典	lyong@hep.ac.cn		4	*
kzp	学志平	lizp@hop.ac.cn		4	
luceb	罗喜保	luced@ihep.ac.on		4	
operator1	值明长1			4	
operator2	值用长2			1	

Figure 11: User management page.

System components can be created, modified and deleted in the page as shown in Fig. 12. The entire system can be categorized into 3 levels: system, subsystem and device. They are used in breakdown entry input, in which system and subsystem are mandatory, and device is optional.

采纳国站							
名称		展送					
+ DTL							
<ul> <li>控制</li> </ul>							
, 面线射频系统							
<ul> <li>資空</li> </ul>							
, 两子颈							
* 488410530							
* 人身安全联股系统							
新行31.300.964R							
联邦的批系统							
BRISPLC-Web							
則它							
<ul> <li>- 國水區測系統</li> </ul>							
> 就道环境巡检系统							
<ul> <li>极早期大灾强量系统</li> </ul>							
· #2017057038546							

Figure 12: System component management page.

MC6: Beam Instrumentation, Controls, Feedback and Operational Aspects **T04 Accelerator/Storage Ring Control Systems**  The system behaviour can be configured in the dialog as shown in Fig. 13, the configuration options are as follows:

- Whether to generate daily summary automatically.
- Whether to synchronize user information with the LDAP server.
- Whether to enable data validation for machine time input.
- Whether to enable data validation for breakdown input.

设置	ж
自动创建每日汇总	
启用LDAP用户信息同步	$\checkmark$
启用机时信息输入验证	$\checkmark$
启用故障信息输入验证	$\checkmark$
× 取消	✔ 保存

Figure 13: System configuration page.

#### Data Import

Besides data entered by users one by one, the system also supports batch data import of operation schedule, breakdown and system component tree from a file. The function is implemented using Apache POI [3] and PrimeFaces fileUpload widget. The imported data should be within a Microsoft Excel file and column order must conform a predefined pattern. The user interface in shown in Fig. 14.

数据导入	
每入我 <u>时</u>	-
\$J.851	-
<ul> <li>■ 200. (± 0.07)</li> <li>■ 200. (± 0.07)</li> </ul>	
母入县线团成	-
+ ag (20) + AD Resetutional time x	

Figure 14: Data import page.

#### Web Service

The statistical report data for machine time, overall breakdown and system-level breakdown can be read by other applications via RESTful API, and the supported data formats are XML and JSON.

#### Database Design

The database schema is shown is Fig. 15.

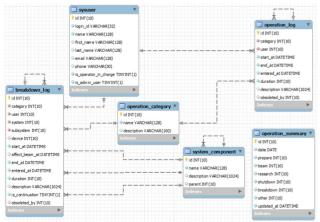


Figure 15: Database schema.

MC6: Beam Instrumentation, Controls, Feedback and Operational Aspects

# **ISSUE TRACKING SYSTEM**

Issue tracking system is developed based on Olog [4], it keeps the architecture and technologies of Olog and adds additional MySQL tables, Apache Jackrabbit nodes, Java EE business logic as well as HTML5/CSS/JQuery web pages to meet the requirements of this system. The main page is shown in Fig. 16.



Figure 16: Main page of issue tracking system.

# ALARM INFORMATION SYSTEM

Originally, CSNS uses BEAST as alarm server and CS-Studio as alarm information system. However, the response time is very slow when using CS-Studio to search alarm history. Therefore, a web-based alarm information system has been developed, which reads BEAST database directly. In order to improve the performance, it uses PrimeFaces lazy data model, which is a pagination technology and only queries data in the current page from database, thus significantly reducing the time overhead for data loading and page refreshing. The main page of alarm information system is shown in Fig. 17.

报管PV	<b>查询</b>		全部	• 开始		结束	▶ 投席			
11 of 15696										
SEQ	TIME	TEXT	NAME	STATUS	SEVERITY	VALUE	HOST			
	2018-07-20 15:37:14	STATE	ACC_MEBT_FPS:DHPSOR.Int.k.In	STATE ALARM	MAJOR	Permanent Alarm	CRCOVMB			
	2018-07-20 15:37:14	STATE	ACC_MEBT_FPS.DHPS01:Int.k.In	STATE_ALARM	MAJOR	Permanent Alarm	CRCOVM8			
	2018-07-20 15:37:14	STATE	ACC_DTL_FPS:QPS76:IntLk:In	STATE_ALARM	MAJOR	Permanent Alarm	CRCOVM8			
	2018-07-20 15:37:14	STATE	ACC_MEBT_FPS:OP503.intLk.in	STATE_ALARM	MNOR	Translert Alarm	CRCOVM8			
	2018-07-20 15:37:14	STATE	ACC_MEBT_FPS:DHPS04.intLk.in	STATE_ALARM	MNOR	Transient Alarm	CRCOVM8			
	2018-07-20 15:37:13	STATE	ACC_DTL_FPS:QPS96.intLk.in	STATE_ALARM	MNOR	Transient Alarm	CRCOVM8			
	2018-07-20 15:37:13	STATE	ACC_DTL_FPS:QPS26.IntLk.in	STATE_ALARM	MAJOR	Permanent Alarm	CRCOVM8			
	2018-07-20 15:37:13	STATE	ACC_DTL_FPS:QPS56.intLk.in	STATE_ALARM	MNOR	Transient Alarm	CRCOVM8			
	2018-07-20 15:37:13	STATE	ACC_DTL_FPS:QPS81:IntLk.in	STATE_ALARM	MAJOR	Permanent Alarm	CRCOVM8			
	2018-07-20 15:37:13	STATE	ACC_DTL_FPS:QPS36.IntLk.In	STATE_ALARM	MNOR	Transient Alarm	CRCOVM8			
	2018-07-20 15:37:13	STATE	ACC_DTL_FPS:QPS58.intLk.in	STATE_ALARM	MNOR	Transient Alarm	CRCOVM8			
	2018-07-20 15:37:13	STATE	ACC_MEBT_FPS:DHPS05.IntLk.in	STATE_ALARM	MAJOR	Permanent Alarm	CRCOVM8			
	2018-07-20 15:37:13	STATE	ACC_DTL_FP8:QP892.intLk.in	STATE_ALARM	MNOR	Transient Alarm	CRCOVM8			
	2018-07-20 15:37:13	STATE	ACC_DTL_FPS:QPS54.intLk.in	STATE_ALARM	MAJOR	Permanent Alarm	CRCOVM8			
	2018-07-20 15:37:13	STATE	ACC_DTL_FPS:OPS01:IntLk.in	STATE_ALARM	MNOR	Transient Alarm	CRCOVM8			
	2018-07-20 15:37:13	STATE	ACC_MEBT_FPS:QPS09.intLk.in	STATE_ALARM	MAJOR	Permanent Alarm	CRCOVM8			
	2018-07-20 15:37:13	STATE	ACC_MEBT_FPS:QPS0kintLkin	STATE_ALARM	MAJOR	Permanent Alarm	CRCOVM8			
	2018-07-20 15:37:13	STATE	ACC_DTL_FPS:QPS52.IntLk.In	STATE_ALARM	MNOR	Transient Alarm	CRCOVM8			
	2018-07-20 15:37:13	STATE	ACC DTL FPS:QPS14.intLk.in	STATE ALARM	MAJOR	Permanent Alarm	CRCOVM8			

Figure 17: Main page of alarm information system.

# CONCLUSION

By now, the development of operation summary system has been finished and it is in the pilot run stage, issue tracking system and alarm information system are in demo version of development. The next step is to start operation summary system formally and develop formal version for issue tracking system and alarm information system.

## REFERENCES

- [1] https://docs.oracle.com/javaee/7/tutorial/
- [2] https://www.primefaces.org/
- [3] https://poi.apache.org/
- [4] https://github.com/Olog